Journal of Ethnobiology and Ethnomedicine



This Provisional PDF corresponds to the article as it appeared upon acceptance. Fully formatted PDF and full text (HTML) versions will be made available soon.

Ethnomedicinal study of plants used in villages around Kimboza forest reserve in Morogoro, Tanzania

Journal of Ethnobiology and Ethnomedicine 2012, 8:1 doi:10.1186/1746-4269-8-1

Ezekiel Amri (ezekielamri@yahoo.com) Daniel P Kisangau (kisangau@yahoo.com)

ISSN 1746-4269

Article type Research

Submission date 20 February 2011

Acceptance date 6 January 2012

Publication date 6 January 2012

Article URL http://www.ethnobiomed.com/content/8/1/1

This peer-reviewed article was published immediately upon acceptance. It can be downloaded, printed and distributed freely for any purposes (see copyright notice below).

Articles in *Journal of Ethnobiology and Ethnomedicine* are listed in PubMed and archived at PubMed Central.

For information about publishing your research in *Journal of Ethnobiology and Ethnomedicine* or any BioMed Central journal, go to

http://www.ethnobiomed.com/authors/instructions/

For information about other BioMed Central publications go to

http://www.biomedcentral.com/

Ethnomedicinal study of plants used in villages around Kimboza forest reserve in

Morogoro, Tanzania

Ezekiel Amri *1 and Daniel P Kisangau 2

¹Department of Science and Laboratory Technology, Dar es Salaam Institute of Technology,

P. O. Box 2958, Dar es Salaam, Tanzania; ²Department of Biological Sciences, South Eastern

University College (A Constituent College of the University of Nairobi) P.O Box 170-90200,

Kitui, Kenya.

Email addresses:

EA: ezekielamri@yahoo.com

DPK: kisangau@yahoo.com

* Corresponding author

1

Abstract

Background

An ethnomedicinal study was conducted to document medicinal plants used in the treatment of ailments in villages surrounding Kimboza forest reserve, a low land catchment forest with high number of endemic plant species.

Methods

Ethnobotanical interviews on medicinal plants used to treat common illnesses were conducted with the traditional medical practitioners using open-ended semi –structured questionnaires. Diseases treated, methods of preparation, use and habitat of medicinal plants were recorded.

Results

A total of 82 medicinal plant species belonging to 29 families were recorded during the study. The most commonly used plant families recorded were Fabaceae (29%), Euphorbiaceae (20%), Asteraceae and Moraceae (17% each) and Rubiaceae (15%) in that order. The most frequently utilized medicinal plant parts were leaves (41.3%), followed by roots (29.0%), bark (21.7%), seeds (5.31%), and fruits (2.6%). The study revealed that stomach ache was the condition treated with the highest percentage of medicinal plant species (15%), followed by hernia (13%), diarrhea (12), fever and wound (11% each), and coughs (10%). Majority of medicinal plant species (65.9%) were collected from the wild compared to only 26.7% from cultivated land.

Conclusions

A rich diversity of medicinal plant species are used for treating different diseases in villages around Kimboza forest reserve, with the wild habitat being the most important

reservoir for the majority of the plants. Awareness programmes on sustainable utilization and active involvement of community in conservation programmes are needed.

Key words

Ethnobotany; Medicinal plants; Kimboza forest; Conservation.

Background

Kimboza forest reserve has 13 recorded endemic plant species making it the richest lowland forest in East Africa. The forest reserve has valuable contribution to biological and gene pool conservation, and together with other mountain ranges of Morogoro region form part of the Eastern Highlands of Tanzania with about 200 endemic plant species [1, 2]. The uses of plants in the indigenous cultures particularly of developing countries, are numerous and diverse, forming an important socio-economic base including their use as medicine [3]. People generally depend on nearby forests for fuel wood, timber and medicine. Medicinal plants therefore have important contribution in the primary healthcare systems of local communities as the main source of medicines for the majority of the rural population [4, 5].

The World Health Organisation (WHO) estimates that up to 80% of the world's population in developing countries depend on locally available plant resources for their primary healthcare, since western pharmaceuticals are often expensive, inaccessible or unsuitable [6]. Further, in this decade, the world is experiencing an increasing rate of resistance by pathogens to some of the synthetic drugs, as well as the struggle against some chronically complex and uncontrolled infections such as Cancer and HIV/AIDS. There is therefore need to study and validate ethnomedicines for wider acceptance, recognition and utilization by all stakeholders in the society. However, overtime, ethnomedicinal knowledge has been undermined by mortality of resource persons, extinction of plant resources, inadequate scientific research and poor documentation [7]. The aim of the present study was therefore to document ethnomedicinal information of plants used by indigenous people in villages surrounding Kimboza forest reserve. The generated information will be used in future to

explore ways of sensitizing the community on the sustainable utilization of the forest resources so as to minimize their genetic loss.

Methods

Study area

The study area is about 60 km from Morogoro Municipal located between 06°59' – 7°02' S and 37°47' – 37°49'E. An ethnobotanical survey for medicinal plants was conducted in the following villages: Changa, Kibangile, Mwarazi and Uponda which surround Kimboza forest reserve (Figure 1). The communities adjacent to the forest have access right over the forest as stipulated in the village forest management plan by-laws.

Data collection

Ethnobotanical surveys were carried out to obtain information on medicinal plants traditionally used to treat various ailments in the study area. With the help of local administrative officers, Participatory Rural Appraisal (PRA) was employed to identify key respondents [8]. Ethnobotanical data was collected through individual and Focus Group Discussion (FGD) interviews using semi-structured open-ended questionnaires. Interviews were conducted in Swahili or the local Kiluguru language. Field excursions were also conducted with the assistance of key respondents. Information regarding the local names of the plant species, medicinal uses, parts used, methods of preparation, and administration route were documented. The methods used in harvesting the plant materials from the wild were also recorded. Plant specimens were prepared, identified and voucher specimens deposited in the University of Dar es Salaam herbarium for future reference. Descriptive statistics were used to analyze the ethnomedicinal data collected.

Results and discussion

A total of 22 traditional medical practitioners were interviewed, with their ages ranging between 28 to 70 years, and 60% of them being older than 50 years. Out of the 22 informants interviewed, 18 of them were men and only four were women. A total of 82 medicinal plant species in 29 families were recorded as being used to treat 41 different types of diseases as shown in Table 1. The family Fabaceae had the highest proportion of medicinal plants used (29%), followed by Euphorbiaceae (20%), Asteraceae and Moraceae (17% each), and Rubiaceae (15%) in that order (Figure 2). Each of all other families had less than six plant species associated with the treatment of the diseases documented in Table 1.

At least 65.9% of all medicinal plants recorded were collected from the wild while only 26.7% were collected from cultivated land. The most frequently utilized medicinal plant parts were leaves (41.3%), followed by roots (29.0%), bark (21.7%), seeds (5.3%), and fruits (2.6%) as shown in Figure 3. Roots were mostly used in the treatment of stomachache, diarrhea and inflammatory diseases, while leaves were mostly used in the treatment of malaria, skin diseases and children's diseases.

Most of the plant species were used to treat one disease, while some were used to treat two or more diseases. The plant species used to treat the highest percentage of diseases were Azadirachta *indica* A. Juss. and *Bridelia micrantha* (Hochst) Baill. each reported to treat 14.6% of the diseases. *Ficus exasperate* Valh., *Mangifera indica* L. and *Senna hirsuta* (L.)

Irwin & Barneby. were each reported to treat 12.2% of the diseases. The third category of highly used plant species were *Ocotea usambarensis* Engl. and *Vernonia hymenolopis* A. Rich. each reported to treat 9.8% of the diseases (Figure 4). In terms of frequency of medicinal plant uses, the highest percentage of plant species (15%) was used to treat stomachache, followed by diarrhea (13%) and hernia (12%), fever and wound (11% each) and cough (10%). Other diseases were treated with less than 10% of the medicinal plants recorded (Figure 5).

Majority of the plant remedies were prepared by boiling (44%), then by crushing or pounding (27%), or soaking in cold water (19%) and concoction 10% (Figure 6). Some specific herbal preparations were taken by mixing with food, honey or drunk together with coffee prepared from leaves of the coffee plant. Most medicinal plant preparations were taken orally (75.6%), while 24.4% were administered topically for diseases such as skin infections and wounds. It was reported that different dosages were given to similar disease conditions. Administration dosage was by estimation and the amount of each dosage depended on the age of the patient and severity of the condition being treated.

The study revealed a rich diversity of medicinal plants used to treat various disease conditions in the villages around Kimboza forest reserve. It further revealed a rich ethnobotanical knowledge amongst the residents of the neighbourhood of Kimboza Forest reserve. The families Fabaceae, Euphorbiaceae, Asteraceae, Moraceae and Rubiaceae which were the most dominant in this study are consistently recorded in other

ethnomedicinal studies [9-12], and could be attributed to their wide range of bioactive ingredients [13, 14].

The fact that majority of the plant species recorded were sourced from the wild and only a few were cultivated may imply that many indigenous plant species may be difficult to propagate. This therefore calls for the need to train the herbal practitioners on the appropriate propagation techniques of these plant species for sustainable utilization.

According to Edwards [15], about two-thirds of 50, 000 medicinal plants in use worldwide are still harvested from the natural habitat and about one fifth of them are now endangered. The increased percentage of species obtained from the wild has a direct effect on the availability of these resources and is likely to contribute to their vulnerability to being over-exploited.

The finding that majority of the informants interviewed were aged above 50 years augments Kisangau *et al.* [16]. This implies that the elderly people are the main custodians of traditional knowledge, and this poses a serious challenge of the knowledge gap between the elderly and the young generation if framework to ensure apprenticeship is not put in place.

Some herbal practitioners reported that there was a potential to domesticate medicinal plants as some of them were already being planted on farmlands. Kisangau *et al.* [17] support the observation that only a few herbal practitioners were involved in cultivation of medicinal plants and most of them were gathered from the wild. The unabated over

collection of the medicinal plants from the wild is a major threat to their existence and raises serious concern for their conservation. In the present study, the few plant species that were found to be cultivated on farmlands included *Senna petersiana* (Bolle) Lock., *Azadirachta indica* A. Juss., *Khaya anthotheca* (Welw.) C. DC. and *Moringa oleifera* Lam. However, unavailability of planting material and lack of appropriate propagation techniques were noted to be the major constraints to exploiting the potential for medicinal plant domestication. On the other hand, species like *Carica papaya L.*, *Vernonia iodocalyx* O. Hoffm., *Helichrysum schimperi* (Sch. Bip. ex A. Rich) Moeser and *Citrus aurantifolia* (Christm) Swingle. could easily be conserved by planting them in home gardens.

It was found that the most commonly harvested plant parts were leaves followed by roots. These results are contrary with the findings of Rukia [18] who reported that roots were the most commonly harvested plant parts followed by leaves in Udzungwa Mountains Forests in Tanzania.

Some methods of harvesting medicinal plants like root excavation and bark striping can be very devastating and a big threat to the plant survival. The high utilisation of roots has also been reported as putting many plant species at a risk of extinction because of the damages inflicted on them in the course of uprooting them [19, 20]. Bark striping is also an equally harmful harvesting method as reported for *Prunus africana* and other medicinal plants in Cameroon [7]. In Namibia just like in other countries, harvesting of roots and barks was found to be common, destructive and unsustainable [21].

The fact that the most frequently utilised plant parts were leaves is a more sustainable practice as opposed to where roots and/or the bark are used. The prevalence in the use of leaves for preparation of traditional herbal remedies has been reported in other studies too [9, 22, 23, 24, 25, 26]. This practice helps to reduce the rate of threat on plant species and enhances the sustainable management of plants, as long as only an appreciable amount of leaves is harvested [27]. Leaves of plants have been reported to accumulate inulins, tannins and other alkaloids [28], which may be responsible for their various medicinal properties, hence explaining their wide use.

Conclusion

The results of the study revealed that there is rich diversity of medicinal plants used to treat various ailments in the neighbourhood of Kimboza forest reserve. Herbal practitioners and the local community in the study area should be educated on sustainable methods of harvesting medicinal plants without compromising their availability for future use. It is also imperative to train the community on the proper propagation techniques in order to encourage the domestication of valuable and threatened medicinal plants. The domestication of medicinal plants will create new opportunities for the local people such as provision of an alternative income and could help reduce the pressure on the wild population. Successful conservation strategies should be developed and priority given to sustainable harvesting of the plants.

Competing interests

The authors declare that they have no competing interest, and share the aspirations of the local people in the villages around Kimboza forest reserve to conserve medicinal plants for future generations.

Authors' contributions

EA identified the research area and title, involved in field data collection, carried out statistical analysis and drafted the manuscript. **DPK** participated in refining data analysis and drafting as well as enrichment of the manuscript. All authors read, revised and approved the final manuscript.

Acknowledgements

EA is grateful for support from Rufford Small Grants on nature conservation which formed the basis of this work. The authors acknowledge the kindness and cooperation of the informants and local administrators in the study area, and the support of the University of Dar es Salaam Herbarium staff. EA and DPK also acknowledge the valuable input of Dr. Wycliffe Wanzala of South Eastern University College, Kenya in revising the manuscript.

References

- 1. Pócs T: Bioclimatic studies in the Uluguru Mountains (Tanzania, East Africa). *Acta Bot. Acad. Sci. Hung* 1976, **22:** 163-183.
- 2. Rodgers WA, Hall JB, Mwasumbi LB, Griffiths CJ, and Vollesen K: The conservation values and status of Kimboza Forest Reserve, Tanzania. *University of Dar es Salaam*, *mimeograph*, 1983, 84 pp.
- Schlage C, Mabula C, Mahunnah RLA, Heinrich M: Medicinal plants of the Washambaa (Tanzania): documentation and ethnopharmacological evaluation. *Plant Biology* 2000, 2:83–92.
- 4. WHO. Traditional medicine. Fact sheet No 134. 2003
- 5. Hamayun M, Khan MA, and Begum S: Marketing of medicinal plants of Utror-Gabral Valleys, Swat, Pakistan. *J Ethnobot leaflets*, 2003. SIUC, USA
- Muthu C, Ayyanar M, Raja N, Ignacimuthu S. Medicinal plants used be traditional healers in Kancheepuram District of Tamil Nadu, India. J Ethnobio Ethnomed. 2006;2:43.
- 7. Cunningham AB, Ayuk E, Franzel S, Duguma B and Asanga C: An economic evaluation of medicinal tree cultivation: *Prunus africana* in Cameroon. Peoples and Plants Working Paper 10, 2002. UNESCO, Paris.
- 8. Martin, G. J., Ethnobotany: A people and plants conservation manual. London, UK: Chapman & Hall; 1995.
- 9. Yineger H, Yewhalaw D: **Traditional Medicinal Plant Knowledge and Use by Local Healers in Sekoru District, Jimma Zone, Southwestern Ethiopia**. *J Ethnobiol Ethnomed* 2007, **3**:24.

- 10. Mesfin F, Demissew S, and Teklehaymanot T: **An ethnobotanical study of medicinal** plants in Wonago Woreda, SNNPR, Ethiopia *J Ethnobiol Ethnomed* 2009, 5:28
- 11. Moshi MJ, Otieno DF, Mbabazi PK, Weisheit A: Ethnomedicine of the Kagera Region, north western Tanzania. Part 2: The medicinal plants used in Katoro Ward, Bukoba District. *J Ethnobiol Ethnomed* 2009, 5:24
- 12. Ribeiro A, Maria M Romeiras MM, Tavares J, Faria MT: Ethnobotanical survey in Canhane village, district of Massingir, Mozambique: medicinal plants and traditional knowledge. *J Ethnobiol Ethnomed* 2010, **6:**33
- 13. Gazzaneo LRS, Lucena RFP, Albuquerque UP: **Knowledge and use of medicinal plants by local specialists in a region of Atlantic Forest in the state of Pernambuco**(Northeastern Brazil). *J Ethnobiol Ethnomed* 2005, 1:9
- 14. Simbo DJ: An ethnobotanical survey of medicinal plants in Babungo, Northwest Region, Cameroon. *J Ethnobiol Ethnomed* 2010, 6:8
- 15. Edwards R: No remedy in sight for herbal ransack. New Science 2004, 181: 10-11
- 16. Kisangau DP, Lyaruu HVM, Hosea KM, Joseph CC: Use of traditional medicines in the management of HIV/AIDS opportunistic infections in Tanzania: a case in the Bukoba rural district. *J Ethnobiol. Ethnomed*, 2007, 3: 29
- 17. Kisangau DP, Herrmann TM, Lyaruu H, Hosea KM, Joseph CC, Mbwambo Z, Masimba P: Traditional Knowledge, Use Practices and Conservation of Medicinal Plants for HIV/AIDS Care in Rural Tanzania. *J Ethnobot Res Appl*, 2011, 9: 43-58
- 18. Rukia AK: Use of medicinal plants for human health in Udzungwa Mountains
 Forests: a case study of New Dabaga Ulongambi Forest Reserve, Tanzania. *J*Ethnobiol. Ethnomed 2007, 3:7

- 19. Cunningham AB: Applied Ethnobotany; People, Wild Plant Use and Conservation. Earthscan Publishers Limited, London. 2001, 300p.
- 20. Kamatenesi MM, Acipa A and Oryem-Origa H: **Medicinal plants of Otwal and Ngai Sub Counties in Oyam District, Northern Uganda**. *J Ethnobiol Ethnomed* 2011, 7:7
- 21. Chinsembu KC, Hedimbi M: An ethnobotanical survey of plants used to manage HIV/AIDS opportunistic infections in Katima Mulilo, Caprivi region, Namibia. *J Ethnobiol Ethnomed* 2010, **6:**25.
- 22. Asase A, Oteng-Yeboah AA, Odamtten GT, Simmonds MS: Ethnobotanical Study of Some Ghanaian Anti-Malarial Plants. *J Ethnopharmacol* 2005, **99**(2):273-279.
- 23. Giday M, Teklehaymanot T, Animut A, Mekonnen Y: Medicinal plants of the Shinasha, Agew-awi and Amhara peoples inNorthwest Ethiopia. J Ethnopharmacol 2007, 110:516-525.
- 24. Pradhan BK, Badola HK: Ethnomedicinal plant use by Lepcha tribe of Dzongu valley, bordering Khangchendzonga Biosphere Reserve, in North Sikkim, India. *J Ethnobiol Ethnomed* 2008, **4**:22.
- 25. Focho DA, Newuh MC, Anjah MG, Nwana FA, Ambo FB: Ethnobotanical survey of trees in Fundong, Northwest Region, Cameroon. *J Ethnobiol Ethnomed* 2009, **5**:17.
- 26. Signorini MA, Piredda M, Bruschi P: Plants and traditional knowledge: An ethnobotanical investigation on Monte Ortobene (Nuoro, Sardinia). *J Ethnobiol Ethnomed* 2009, **5**:6.
- 27. Ayyanar M, Ignacimuthu S: **Traditional knowledge of Kani tribals in Kouthalai of Tirunelveli hills, Tamil Nadu, India**. *J Ethnopharmacol* 2005, **102**(2):246-255.

28. Okoegwale EE, Omefezi JU: **Some herbal preparations among the people of Isoko Clan of Delta State, Nigeria.** *J Appl Sci* 2001, **4**:2350–2371

Figure legends

- Figure 1. Map showing location of the study area
- **Figure 2.** Percentage distribution in families for medicinal plants used treat different health problems
- Figure 3. Plant parts used for medicinal purposes and percentage of total medicinal species
- Figure 4. Medicinal plant species with highest percentage of total diseases treated
- **Figure 5.** Frequency of medicinal plants uses to cure diseases
- **Figure 6.** Medicinal plants preparation methods

Table 1: Medicinal plants used for treating human diseases in villages around Kimboza forest reserve

Family/ Botanical name	Local name	Habitat /Source	Part used	Health problems cured	Methods of preparation	Administr ation route	Voucher No.
Acanthaceae Justicia heterocarpa L.	Mwidu	Wild Cultivated	or Roots, Leaves	Snake bite	Crushed or pounded	Oral	EA031
Alliaceae Allium ascalonium L.	Kitunguu saumu	Cultivated	Roots, Leaves	Antifungal, Child fever	Decoction	Oral	EA040
Allium sativum L.	Kitunguu maji	Cultivated	Leaves	Fever, Cough, Asthma,	, Concoction	Oral	EA017
				Malaria, Hypertension			
Anacardiaceae Sorindeia madagascariensis DC.	Mpilipili	Wild	Leaves	Wound	Crushed or pounded	Topical	EA021
Mangifera indica L.	Mwembe	Cultivated	Leaves, Bark, Roots	Malaria,Diarr hea, Hypertension, Asthma, Cough		Oral	EA025
Annonaceae Annona senegalensis Pers.	s Mtopetope	Wild	Roots Leaves	Eye ache. Wound	, Crushed o pounded	r Topical	EA035
Apocynaceae Landolphia buchanani P.Beauv.	<i>i</i> Luziwana	Wild	Roots	Stomach ache, Diarrhea, Hernia	Decoction	Oral	EA022
Asteraceae Vernonia iodocalyx O Hoffm.	. Kitugutu	Wild	Bark leaves	Stomach ache, Diarrhea, Head ache	Crushed o pounded	r Oral	EA010

Helichrysum schimper (Sch. Bip. ex A. Rich.) Moeser		Wild	Roots	Stomach ache, Diarrhea,	Decoction	Oral	EA013
Vernonia hymenolepis A. Rich.	Msungu	Wild	Roots, Leaves	Fever, Diarrhea, Hernia, Spleen enlargement.	Decoction	Oral	EA006
Crassocephalum Montuosum (S.Moore) Milne-Redh.	Nyaluganza	Wild	Bark		Crushed of pounded	or Oral	EA004
Bidens pilosa L.	Nyaweza	Wild, Cultivated	Bark	Wound, Spleen enlargement	Decoction	Topical	EA003
Sonchus pinnatifidus L.	Sungasunga	Wild	Roots, Leaves	Stomachache, Headache.	Decoction	Oral	EA032
Helianthus annus L.	Ufuta	Cultivated	Leaves	Chest pain, Asthma	Concoction	Oral	EA002
Asphodelaceae Aloe vera (L.) Burm.f.	Mlovera	Cultivated	Leaves	Skin diseases, Wounds	Crushed or pounded	Topical	EA041
Bignoniaceae <i>Kigelia africana</i> (Lam.) Benth.	Mwegea	Wild	Bark, Leaves,	Skin diseases,		or Oral	EA026
			Fruits	Venereal diseases, Fever,	pounded		
Bombacaceae Adansonia digitata L.	Mbuyu	Wild		diseases,	Decoction	Oral	EA018
Adansonia digitata L. Bombax rhodognaphalon L.	·	Wild Wild	Fruits	diseases, Fever,	Decoction	Oral Topical	EA018 EA024
Adansonia digitata L. Bombax rhodognaphalor	·		Fruits Roots	diseases, Fever, Hernia Stomach ache Tooth ache, Stomach-	Decoction		
Adansonia digitata L. Bombax rhodognaphalor L. Caricaceae	Msufipori	Wild	Fruits Roots Leaves Roots,	diseases, Fever, Hernia Stomach ache Tooth ache,	Decoction Decoction	Topical	EA024
Adansonia digitata L. Bombax rhodognaphalon L. Caricaceae Carica papaya L. Combretaceae	Msufipori	Wild	Fruits Roots Leaves Roots,	diseases, Fever, Hernia Stomach ache Tooth ache, Stomach-	Decoction Decoction	Topical	EA024

Cucurbitaceae							
Momordica foetida L.	Huluhundu	Cultivated	Leaves	Malaria, Ear ache, Head ache,	Decoction	Oral	EA048
Cucurbita moschata Duchesne.	a Maboga	Cultivated	Roots	Expulsion of placenta	Infusion	Oral	EA042
Euphorbiaceae Acalypha fruticosa Forssk.	<i>i</i> Kifulwe	Wild	Leaves	Diarrhea	Decoction	Oral	EA028
Jatropha curcas L.	Mbono	Wild	Leaves Seeds	Wound, Scabies	Crushed and pounded	Topical	EA034
Fluggea virosa Willd.	Mkalananga	Wild	Leaves	Stomach ache, Diarrhea, Hernia, Spleen enlargement	Infusion	Oral	EA029
Manihot esculenta Crantz.	a Mhogo	Cultivated	Leaves	Stomach ache	Infusion	Oral	EA043
Suregada zanzibariensis Roxb. ex Rottler.	Mndimu pori	Wild	Roots	Malaria, Fever	Decoction	Oral	EA050
Ricinus communis L.	Mnyonyo	Wild	Leaves	Rheumatism, Wound	Crushed and pounded	Topical	EA055
Bridelia micrantha (Hochst.) Baill.	n Msumba	Wild	Bark Leaves	Rheumatism, Hernia, Stomach ache, Spleen enlargement, Skin eruption, Insecticide		Oral	EA036
Euphorbia nyikae Pax ex Engl.	Mngwede	Wild	Leaves	Wound	Crushed and pounded	Topical	EA044
Fabaceae Cassia mimosoides L.	Lusangalala	Wild	Roots Bark	Mental illness, Asthma, Severe cough	Decoction	Oral	EA056

Senna petersiana Mkunde (Bolle) Lock.	Wild	Roots Leaves	Skin diseases, Inflammation Backache, Stomach ache, Skin		Oral	EA054
Senna hirsuta (L.) Irwin Mwambalas & Barneby. mba	i Wild	Leaves	eruption Pneumonia, Hernia, Stomach ache, Head ache	Decoction	Oral	EA052
Brachystegia Mzinghawa spiciformis Benth. nyika	Wild	Roots	Ear ache, Child fever.	Infusion	Oral	EA061
Albizia versicola Mkenge ma Welw. ex Oliv.	ji Wild	Roots Bark	Skin diseases, Boils	Crushed or pounded	Topical	EA057
Albizia petersiana Mkenge pol Oliv.	i Wild	Leaves Bark	Skin diseases	Crushed or pounded	Topical	EA063
Mucuna pruriens (L.) Bumu	Wild	Roots	Male fertility	Infusion	Oral	EA066
DC <i>Tephrosia</i> vogelii Kitupa Hook.f.	Wild	Bark	Insecticide	Crushed or pounded	Topical	EA068
Abrus precatorius L. Lufambo	Wild	Roots	Eye inflammation, Diarrhea, Women fertility	Decoction	Oral	EA078
Cajanus cajan (L.) Mbaazi Millsp.	Cultivated	Leaves	Diarrhea.	Crushed or pounded	Oral	EA071
Vigna unguiculata (L.) Mkunde Walp.	Cultivated	Roots Leaves	Chest pain, Cough, Abscess, Hernia	Infusion	Oral	EA062
Pterocarpus angolensis Mninga DC.	Wild	Bark	Hernia	Decoction	Oral	EA064
Lamiaceae Satureja biflora (Buch Luparalwa Ham.ex D.Don) Briq. mlungu	Wild	Leaves	Mental illness	Infusion	Oral	EA011

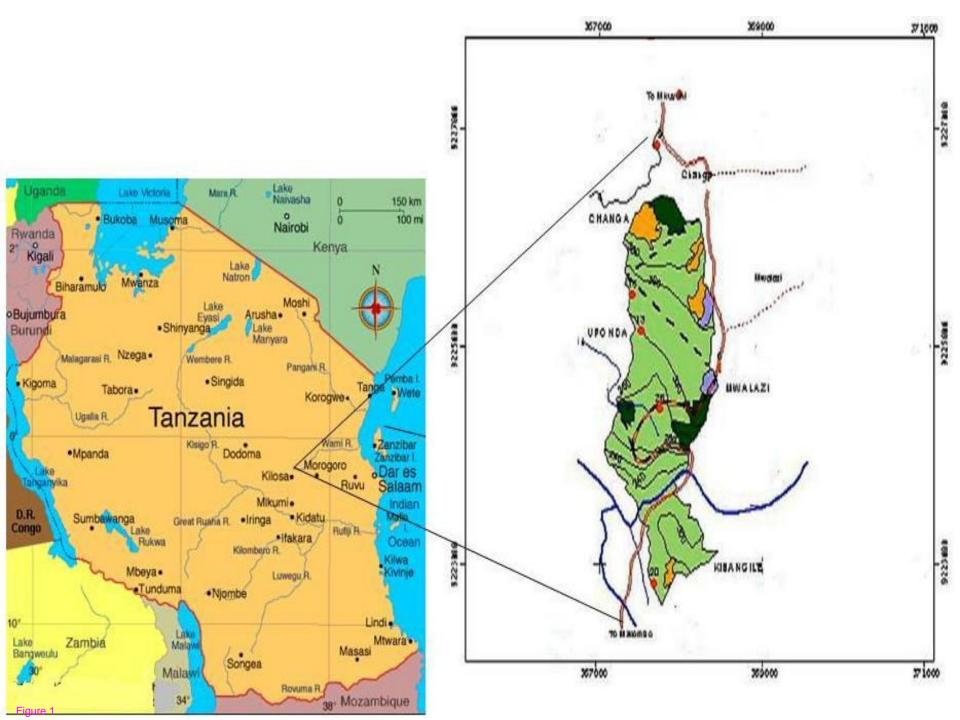
Ocimum suave Willd.	Mnung'ha	Wild	Bark	Malaria, Stomach ache,	Decoction	Oral	EA001
Lauraceae Ocotea usambarensis Engl.	s Mseli	Wild	Roots Bark	Stomach ache, Fever, Malaria, Hernia, Sprit	Infusion	Oral	EA009
Malvaceae Hibiscus surattensis L.	Lumotomoto	Wild Cultivated	Leaves	Wound, Abscess, Gonorrhea	Crushed or pounded	Topical	EA059
Garcke	s Luswagamen e	Wild	Roots	Rheumatism, Mental illness.	Concoction	Oral	EA043
Melastomataceae Dissotis rotundifolia (Sm.) Triana.	a Kinzasu	Wild	Roots, Leaves	Wound, Asthma, Boil, Abscess Diarrhea, Gonorrhea		Topical; Oral	EA039
Meliaceae Khaya anthotheca (Welw.) C. DC	ı Mkangazi	Wild	Bark Leaves	Malaria, Bilharzias, Gonorrhea	Concoction	Oral	EA067
Azadirachta indica A Juss.	. Mwarobaini	Cultivated	Leaves, Bark, Seeds	Head ache, Back ache, Malaria, Fever, Stomach- ache, Insecticide	Decoction	Oral	EA080
Cedrella odorata L.	Mwerezi	Wild	Leaves Bark	Menstrual cycle and Women fertility	Infusion	Oral	EA079
Moraceae Ficus altissima Blume.	Mvira	Wild	Bark Leaves	Diarrhoea, Stomach- ache,	Concoction	Oral	EA077
Ficus asperifolia Hook. ex Steud.	Mkoya	Wild	Roots	Wounds	Crushed or pounded	Topical	EA075

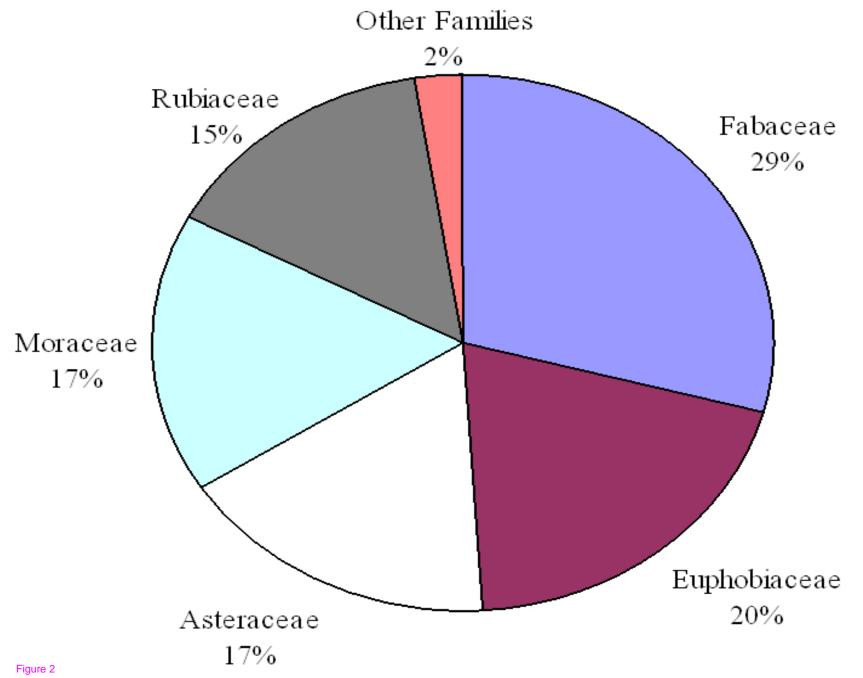
ex Steud. Leaves

Ficus exasperata Valh	Msasa	Wild	Roots Leaves Bark	Hypertension, Scabies, Stomach disorders, Gonorrhoea, Diarrhea	Decoction	Oral	EA073
Ficus stuhlmanii Warb.	Foza/ Mtamba	Wild	Bark	Stomach	Infusion	Oral	EA069
Ficus sycomorus L.	Mkuyu	Wild	Bark	tumor Menstrual cycle, Women fertility	Infusion	Oral	EA067
Milicia excelsa (Welw.) C.C Berg.) Mvule	Wild	Roots	Wound	Crushed or pounded	Topical	EA082
Antiaris toxicaria Lesch.	Mbila	Wild	Leaves Bark	Skin diseases, Insecticide.	Crushed or pounded	Topical	EA088
Moringaceae							
Moringa oleifera Lam.	Mlonge	Cultivated	Leaves Bark Seeds Roots	Skin diseases, headache, [Detoxificatio n, Rheumatism, inflammation	Decoction or Infusion	Oral	EA097
Myrtaceae Eucalyptus maideni Labill.	<i>i</i> Mmaidini	Wild Cultivated	Bark	Chest pain,	Decoction	Oral	EA087
Psidium guajava L.	Mpera	Cultivated	Leaves	Diarrhea, Stomach ache	Infusion	Oral	EA085
Poaceae Zea mays L.	Mahindi	Cultivated	Roots	Bedwetting	Decoction	Oral	EA091
Saccharum officinarun L. Podocarpaceae	ı Muwa	Cultivated	Roots	Bilharzias, Detoxifying kidneys	Decoction	Oral	EA101
L.	ı Muwa	Cultivated	Roots	Detoxifying	Decoction	Oral	EA10

Podocarpus latifolius Mnyanziri (Thunb.) R.Br. ex Mirb.	Wild	Roots	Hernia	Decoction	Oral	EA99
Rosaceae						
Rubus pinnatus Willd Lufifi	Wild	Leaves	Menstrual cycle,	Infusion	Oral	EA093
Prunus americana Mpisi Marshall.	Wild	Bark	•	Crushing and water	Oral	EA090
Rubiaceae <i>Multidentia fanshwei</i> Degedege (Tennant) Bridson.	Wild	Roots	Child fever	Decoction	Oral	EA095
Rytigynia lichenixenos Mhambalan (K.Schum.) Robyns. aziwa	n Wild	Seeds Roots	Hernia	Decoction	Oral	EA092
Vangueria infausta Mviru Burch.	Wild	Seeds	Pneumonia, Menstrual	Infusion	Oral	EA084
Rytigynia uhligii Msanangare (K.Schum. & K.Krause)	e Wild	Seeds	cycle, Hernia	Decoction	Oral	EA099
Verdc. <i>Chassalia parvifolia</i> K. Mguhu Schum.	Wild	Bark	Hernia, Chest pain, Malaria,		Oral	EA102
Catunaregum spinosa Mtutuma (Thunb.)	Wild	Leaves	Skin diseases	Crushed or pounded	Topic	EA104
Rutaceae						
Citrus limon (L.) Mlimau Burm.f.	Cultivated	Roots	Stomach ache	Decoction	Oral	EA103
Zanthoxylum deremense Mlungulung (Engl.) u	g Wild	Fruits	Stomach ache, Child fever	Decoction	Oral	EA100
Citrus aurantifolia Mndimu (Christm.) Swingle.	Cultivated	Roots	Gonorrheal, Diarrhea,	Decoction	Oral	EA117
Solanaceae Lycopersicum Mnyanya esculentum Mill.	Cultivated	Roots, Leaves	Stomach ache	Concoction	Oral	EA105
Solanum incanum L. Mtula	Wild Cultivated	Leaves	Cough, Vomit.	Concoction	Oral	EA107
Capsicum frutescens L. Pilipililukw le	a Cultivated	Roots, Bark	Wound	Crushed or pounded	Topical	EA110

Nicotiana tabacum L.	Tumbaku	Cultivated	Fruits	Hernia	Decoction	Oral	EA106
Zingiberaceae Zingiber officina Roscoe.	<i>le</i> Tangawizi	Cultivated	Roots	Cough	Decoction	Oral	EA111





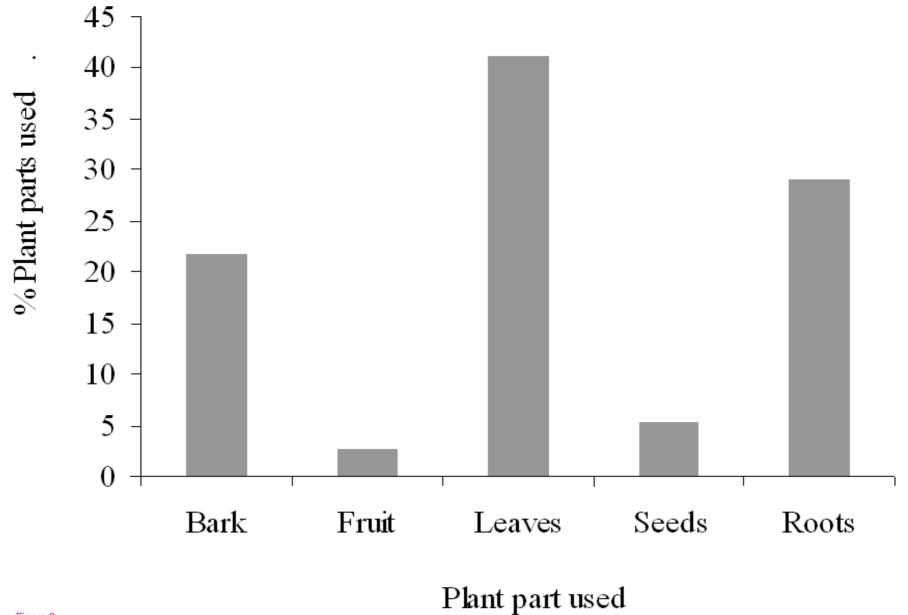
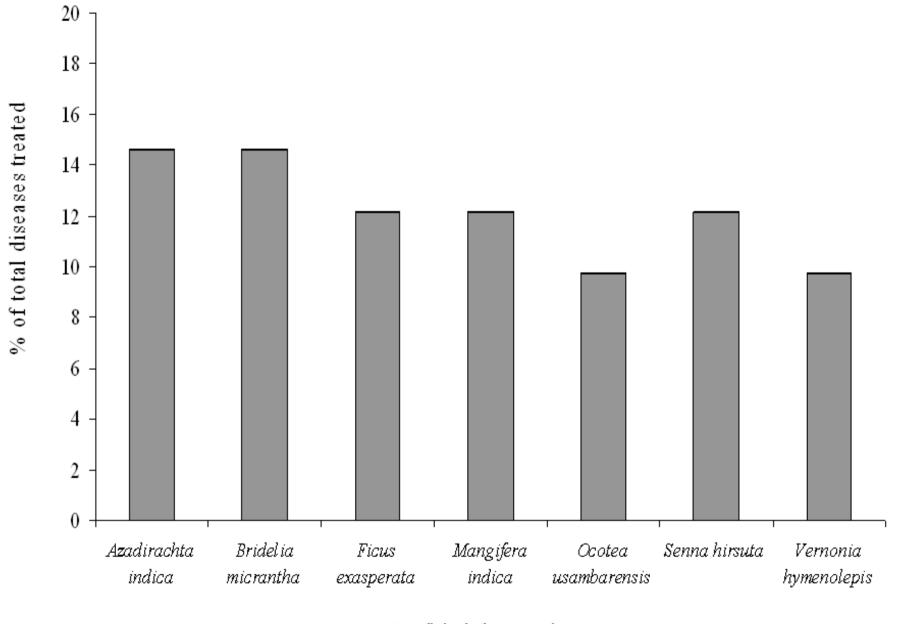
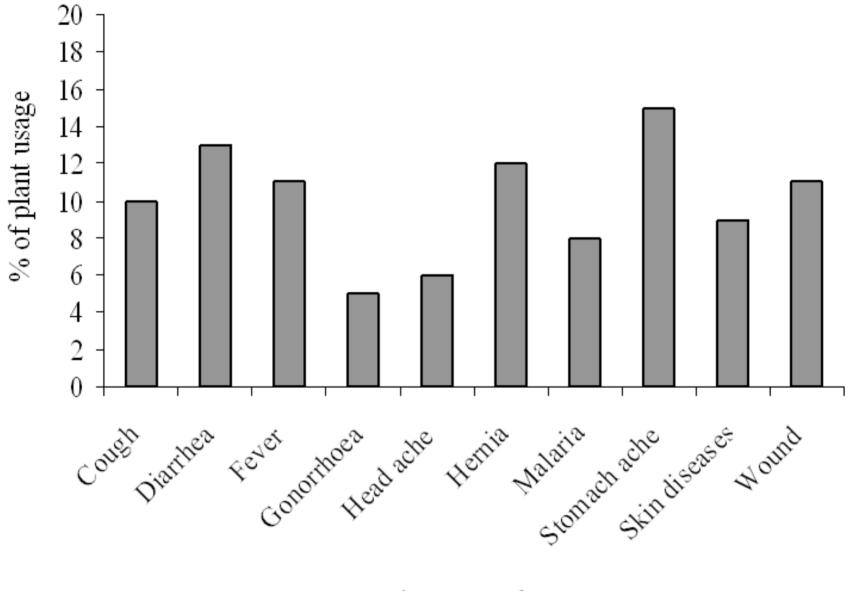


Figure 3



Medicinal plant species



Disease cured

