# Journal of Ethnobiology and Ethnomedicine



This Provisional PDF corresponds to the article as it appeared upon acceptance. Fully formatted PDF and full text (HTML) versions will be made available soon.

# Medicinal plants used for the treatment of various skin disorders by a rural community in northern Maputaland, South Africa

Journal of Ethnobiology and Ethnomedicine 2013, 9:51 doi:10.1186/1746-4269-9-51

Helene De Wet (deweth@unizulu.ac.za)
Sibongile Nciki (spnciki@gmail.com)
Sandy F van Vuuren (Sandy.Vanvuuren@wits.ac.za)

**ISSN** 1746-4269

Article type Research

Submission date 29 April 2013

Acceptance date 17 July 2013

Publication date 19 July 2013

Article URL http://www.ethnobiomed.com/content/9/1/51

This peer-reviewed article can be downloaded, printed and distributed freely for any purposes (see copyright notice below).

Articles in *Journal of Ethnobiology and Ethnomedicine* are listed in PubMed and archived at PubMed Central.

For information about publishing your research in *Journal of Ethnobiology and Ethnomedicine* or any BioMed Central journal, go to

http://www.ethnobiomed.com/authors/instructions/

For information about other BioMed Central publications go to

http://www.biomedcentral.com/

# Medicinal plants used for the treatment of various skin disorders by a rural community in northern Maputaland, South Africa

Helene De Wet<sup>1\*</sup>
\* Corresponding author
Email: deweth@unizulu.ac.za

Sibongile Nciki<sup>1</sup>

Email: spnciki@gmail.com

Sandy F van Vuuren<sup>2</sup>

Email: Sandy. Vanvuuren@wits.ac.za

### **Abstract**

# **Background**

Skin diseases have been of major concern recently due to their association with the Human Immunodeficiency Virus and Acquired Immunity Deficiency Syndrome (HIV/AIDS). The study area (northern Maputaland) has the highest HIV infection rate in South Africa, which made them more prone to a wide range of skin conditions. Fungal infections due to the hot climate and overcrowding households are common in this area, as well as burn accidents due to the use of wood as the major fuel for cooking. It is known that the lay people in this area depend on medicinal plants for their primary health care. However no survey has been done in northern Maputaland to document the medicinal plants used to treat various skin disorder.

#### **Methods**

Interviews were undertaken at 80 homesteads, using structured questionnaires. The focus was on plants used for dermatological conditions and information regarding vernacular plant names, plant parts used, preparation (independently and in various combinations) and application was collected.

#### **Results**

A total of 87 lay people, both male (22%) and female (78%) were interviewed on their knowledge of medicinal plants used to treat disorders of the skin. Forty-seven plant species from 35 families were recorded in the present survey for the treatment of 11 different skin disorders including abscesses, acne, burns, boils, incisions, ringworm, rashes, shingles, sores, wounds and warts. When searching the most frequently used scientific databases

<sup>&</sup>lt;sup>1</sup> Department of Botany, University of Zululand, Private Bag 1001, KwaDlangezwa 3886, South Africa

<sup>&</sup>lt;sup>2</sup> Department of Pharmacy and Pharmacology, Faculty of Health Sciences, University of Witwatersrand, 7 York Road, Parktown 2193, South Africa

(ScienceDirect, Scopus and Pubmed), nine plant species (Acacia burkei, Brachylaena discolor, Ozoroa engleri, Parinari capensis, subsp. capensis, Portulacaria afra, Sida pseudocordifolia, Solanum rigescens, Strychnos madagascariensis and Drimia delagoensis) were found to be recorded for the first time globally as a treatment for skin disorders. Fourteen plant combinations were used. Surprisingly, the application of enema's was frequently mentioned.

#### Conclusions

The preference of traditional medicine over allopathic medicine by most of the interviewees strengthens previous studies on the importance that traditional medicine can have in the primary health care system in this rural community. Studies to validate the potential of these plants independently and in their various combinations is underway to provide insight into the anti-infective role of each plant.

# **Keywords**

Medicinal plants, Skin disorders, Lay people, Northern Maputaland, South Africa

# **Background**

Skin diseases occur worldwide and amount to approximately 34% of all occupational diseases encountered [1]. They affect people of all ages from neonates to the elderly and constitute one of the five reasons for medical consultation. Skin diseases have been of major concern recently due to their association with the Human Immunodeficiency Virus and Acquired Immunity Deficiency Syndrome (HIV/AIDS) [2]. Tschachler et al. [3] stated that more than 90% of HIV infected individuals develop skin and mucosal complications at some stage during the disease. Skin ailments present a major health burden in both developed and undeveloped countries. For example, in the United States, skin infections caused by methicillin-resistant Staphylococcus aureus (MRSA) result in approximately 126 000 hospitalizations while invasive MRSA results in approximately 94 360 infections and 18 650 deaths each year, a rate which exceeds that of AIDS [4]. According to the World Health Organization (WHO) [5], burns have also been a serious public health problem due to the global increase in burn mortality rates. In South Africa, over 19 500 fire-related deaths are reported annually and they rank among the 15 leading causes of death in children and young adults between the age of 5-29 years. Burn victims are also susceptible to serious and often fatal Pseudomonas aeruginosa infections [6]. Socio-economic environments such as household overcrowding play an enormous part in the spread of skin infections [7]. Furthermore, hot and humid climatic conditions exacerbate skin infections. These factors are particularly problematic in Sub-Saharan Africa where it was found that over 78 million people were infected with *Tinea capitis* (a superficial skin infection affecting the scalp) [8]. Although mortality rates for skin diseases are relatively low, they impact significantly on the quality of life and are often persistent and are difficult to treat.

Traditional medicinal resources, especially plants have been found to play a major role in managing skin disorders [1]. They have been employed in the treatment of skin ailments in many countries around the world where they contribute significantly in the primary health care of the population [1,4,9-13]. In South Africa, the majority of people especially in rural communities still depend, to a large extent, on medicinal plants to treat skin disorders [14-

20]. This is not surprising, as South Africa is home to over 24, 000 higher plants species with approximately 3000 plant species been recorded by various cultural groups as part of their material medica [21]. Furthermore, the use of medicinal plants to treat dermatological conditions is extensive. This was observed in a recent review whereby more than a hundred plant species were identified (from readily available literature) as being of importance when considering the traditional medicinal plant use in southern Africa to treat skin diseases [14]. Follow-up research on other traditional uses of medicinal plants, such as for the treatment of stomach ailments, sexually transmitted infections (STIs), respiratory complaints etc. have been given sufficient attention, but still lacking is attention given to the ethnobotanical plant use for skin diseases in remote geographical areas, such as that of northern Maputaland. Previously, two separate surveys on Khoi-San medicinal plant uses (Northern Cape Province and south eastern Karoo) recorded 18 plants species which are used to treat skin problems [15,22]. Another two surveys done in the Western Cape Province documented 57 plant species used by the "coloured" (mixed-race) people for the treatment of skin problems and the Bapedi traditional healers (Limpopo Province) used two exotic plants species to treat wounds [16,23,24]. Two ethnobotanical surveys done in the Eastern Province documented eight plant species for treating skin problems by the Xhosa people [17,20].

The aim of the present study was to collect ethno-medicinal knowledge from lay people in northern Maputaland for the application of medicinal plants as a treatment for skin disorders. This is the first survey done in this region which specifically focuses on dermatological ailments.

#### Method

#### Study area

The study area is located in the north eastern part of KwaZulu-Natal Province (Maputaland), South Africa (Figure 1). The area is situated between 32°22' and 32°52' latitudes and 27°15' and 27°30' longitudes and has a surface area of 3631 km<sup>2</sup>. The area experiences hot summers and comparatively mild winters with a mean annual temperature of 22 °C. The hottest month is January with a mean temperature of 39.5 °C. The region has dry winter months with a mean annual summer rainfall between 500 mm to 750 mm. The study area involved four regions (Mabibi, Mbazwana, Mseleni and Tshongwe) which primarily (99%) consists of informal settlements [25]. These regions belong to the Umhlabuyalingana local municipality, one of five municipalities that constitute the Umkhanyakude District. Each of the four selected regions is dominated by a different vegetation type, namely: the Maputaland Wooded Grassland (Mbazwana), Maputaland Coastal Belt (Mseleni), the Northern Coastal Forest (Mabibi) and the Tembe Bushveld Type (Tshongwe) [26]. The area consists of approximately 163 694 people and 27 006 households, which are predominantly isiZulu speaking people [25]. This area is regarded as one of the poorest regions in South Africa with 47% of the population having no formal income [25]. The region also lacks proper infrastructure such as electricity, clean water and sanitation facilities. Wood is the major fuel used for cooking (83.3%) followed by paraffin (7%) and gas (6%) [25].

Figure 1 Study area – northern Maputaland located in KwaZulu-Natal province, South Africa.

#### **Ethnobotanical survey**

The survey was carried out during June-July 2012. Ethical clearance (S378/08) was obtained from the University of Zululand's Ethical Committee before the onset of the survey. A total of 80 homesteads were visited, 20 per region. The visited homesteads were identified by convenience sampling and people were interviewed using a structured questionnaire. Household residents were approached and the objective of the study was explained in isiZulu. A form of consent was signed prior to the interview. The questionnaire was designed to obtain information about the locality; socio-demographic details (age, gender and educational background); type (s) of skin disorders treated by the plants, vernacular names of plants mentioned, parts used, method of preparation, dosage forms and method of administration. The focus of the survey was to determine which plants that are growing in and around homesteads are used to treat skin disorders. Plant species recorded in the survey were collected and the voucher specimens have been deposited in the herbarium of the Department of Botany, University of Zululand, South Africa. Identities of plants sampled were authenticated by Dr THC Mostert from the University of Zululand and Mr M Ngwenya from the South African National Biodiversity Institute KwaZulu-Natal Herbarium.

#### **Results and discussion**

#### **Socio-demographic information**

A total of 87 lay people both male (22%) and female (78%) were interviewed on their knowledge of medicinal plants used to treat any disorders of the skin. Not many men are living at the homesteads as they are employed elsewhere in the country, thus explaining the predominantly female to male gender ratio interviewed. The interviewees' age ranged between 14 and 88 years with the average age of 59. The sample for this survey is thus a reasonable represented age sample of the population in the study area, of which 53% is in the age bracket between 14–65 years (41% < 14 yrs and 6% > 65yrs) [25]. The level of education within the population is related to the prevailing poor socio-economic conditions with only 2% obtaining a tertiary education, 18% no formal education and 57% having not completed a grade 12 certificate (equivalent to a secondary school education) [25]. About 45% of the respondents in this survey have no formal education. The majority of the respondents (47%) claimed to obtain their ethnobotanical knowledge from their parents, 39% from their grandparents (of which some were traditional healers) and the remainder of the knowledge was obtained from neighbours, relatives, and friends. Irrespective of where the traditional knowledge came from, the important fact was that most of the lay people who had knowledge claimed to pass it on to the younger generation both orally and practically. Children observe the process of collecting and preparing the herbals. This corresponds with previous surveys done in the same area on the use of medicinal plants [27-29]. It seems that Zulu indigenous medicinal plant knowledge in rural areas is not declining as found in some other African countries like Ethiopia [30]. Although Cunningham [31] and Botha [32] stated that African medicinal plant practices are a highly specialised field, practiced only by herbalists and diviners, recent studies contradict this. More recently, it has been found that lay people not only practise local traditional medicinal treatment regimens, but also have good knowledge about medicinal plants [33-35]. This is true, especially for women in rural communities, who have had to cope daily with common diseases in the family.

#### Plants mentioned to treat skin disorders

Forty-seven plant species were recorded in the present survey for the treatment of 11 different skin disorders (Additional file 1: Table S1). These disorders include abscesses, acne, burns, boils, incisions, ringworm, rashes, shingles, sores, wounds and warts. The 47 plant species belongs to 35 families, with Fabaceae (sensu lato) (eight species) being the most frequently represented family, followed by Asteraceae and Solanaceae (three species each), Anacardiaceae (two species) and the remainder, had one species each. Plant species from the family Fabaceae (sensu lato) are well known world-wide for the treatment of wounds [36-38]. The following nine plant species have been recorded for the first time globally for the use to treat skin disorders; Acacia burkei, Brachylaena discolor, Ozoroa engleri, Parinari capensis, subsp. capensis, Portulacaria afra. Sida pseudocordifolia, Solanum rigescens, Strychnos madagascrariensis and Drimia delagoensis. Although A. burkei, B. discolor O. engleri, P. capensis. P afra, S. madagascariensis and D. delagoensis have been recorded for other medicinal uses; S. pseudocordifolia and S. rigescens have no other documented medicinal uses. The indigenous herb Senecio serratuloides was by far the most frequently used species by the interviewees to treat skin disorders (17 interviewees). This is a well recorded medicinal plant in South Africa for the treatment of various skin disorders and wounds [21,29,39,40]. The second most mentioned species was the indigenous tree Tabernaemontana elegans (seven interviewees), followed by Sclerocarya birrea and S. madagscariensis (five interviewees), and Dialium schlechteri (four interviewees) (Additional file 1: Table S1). Hutchings et al. [18] has done an extensive inventory on Zulu medicinal plants and recorded uses for 1032 plant species, of which 190 species are used to treat various skin disorders. Only 19 plant species in the present survey correspond with Hutchings's 190 plant species recorded. This low correlation of plant species is possibly because the research undertaken by Hutchings et al. [18] gained most of the information from literature and interviews with nyangas (Zulu herbal doctor's), whereas this study focused on knowledge from the lay people. Furthermore, the remote areas in northern Maputaland (present study) were not the focus of Hutchings's previous work [18]. This low correlation of plant use for skin diseases stresses the wealth of unrecorded indigenous knowledge still obtainable in rural communities, specifically in the Maputaland area.

The present study is one of four surveys done in the same geographical area to document plants used by lay people for treating various infections. The first survey revealed 23 plant species which are used to treat diarrhoea [27], the second survey documented 33 plants species used for the treatment of respiratory infections [28] and the third survey documented 33 plant species for the treatment of STIs [29]. Three indigenous trees (*S. birrea*, *S. cordatum* and *T. sericea*) currently recorded in the present study are used by the lay people in this area to treat the symptoms of all three diseases (diarrhoea, STIs and respiratory infections), as well as being used for skin conditions. The pharmacological actions of these three trees have been previously investigated and various active compounds have shown antimicrobial and anti-inflammatory activities [21]. As sores were the most frequently treated skin condition (Figure 2), the antimicrobial and anti-inflammatory compounds may play a significant role in the healing process.

#### Figure 2 Frequency of different skin disorders treated by interviewees.

The plant species mentioned in Additional file 1: Table S1 were not only used independently, but also in various combinations. Fourteen plant species combinations were noted (Table 1). Different combinations were used, ranging from two plants in a combination (nine

interviewees), five plants (two interviewees) and even six plants combined (two interviewees). Sores were mostly treated by these combinations. A survey done in India also revealed quite a few plant combinations for the treatment of wounds [41]. For example, a 12 plant combination is used externally to treat gangrene of wounds. In the present survey, *Senecio serratuloides* was used in four of the 14 plant species combinations. One of the vernacular names of *S. serratuloides* is "two day plant", meaning it takes only two days for a wound or infection to be cured when this species is used [42]. This might explain its preferential use in combination. Furthermore, preference might be given to this species due to local availability as it is widely distributed in the study area.

Table 1 Plant combinations used to treat skin disorders by lay people in northern Maputaland

Plant species use in combination	Parts used	Skin disorder treated
$C. \ kirkii + S. \ serratuloides + R. \ multifidus + F. \ sur + E. \ elephantina + S. \ pirie + D. \ delagoensis$	Root + leaves + whole plant + bark + bulb	Sores
A. burkei + O. engleri + S. birrea + S. cordatum + T. elegans + L. javanica	Bark + leaves	Sores
$B.\ discolor + E.\ tirucalli + H.\ hemerocallidea + O.\ engleri + S.\ serratuloides$	Stem with leaves (twigs) + modified stem + corm + bark + leaves	Sores
C. kirkii + E. elephantina + S. pirie + R. multifidus + D. delagoensis	Roots + bark + whole plant + bulb	Shingles
A. burkei + K. africana	Bark	Ringworm
B. pilosa + S. pseudocordifolia	Leaves + whole plant	Ringworm
C. inerme + D. cinerea	Stem with leaves	Acne
H. hemerocallidea + L. revoluta	Corm + bulb	Ringworm
H. hemerocallidea + S. rigescens	Corm + fruit	Boils
B. pinnata + S. serratuloides	Leaves	Shingles
S. birrea + S. cordatum	Bark	Burns
S. brachypetala + S. birrea	Bark	Sores
S. serratuloides + D. delagoensis	Leaves + bulb	Rash
S. madagascariensis + S. spinosa	Leaves + fruit sap	Sores

Rural dwellers in the study area had showed comprehensive knowledge in the use of plant combinations to treat symptoms of different infections [27-29]. Using plants is a holistic approach to treat ailments and the synergy of plant combinations can have an even greater effect on treating infectious diseases. Some of the plants mentioned in this survey have shown many pharmacological properties which include antibacterial, antifungal, antiviral, anti-inflammatory, anti-oxidant, analgesic and astringent properties to mention a few [43-46]. These various different pharmacological actions of plants can validate the efficacy of polyherbal usage by lay people to relieve a variety of symptoms (i.e. inflammation, infection, irritation etc.) associated with skin diseases.

#### Plant parts used, preparation and administration methods

Figure 3 shows that leaves (31%) were the preferable plant part used to treat skin infections with bark a close second place (28%). In most other ethnobotanical studies where plants are used to treat various skin disorders, the leaves are also the preferable plant part used [11,13,14,37]. It was also noted in some cases, that different parts of the same plant species (either leaves or bark) could be used e.g. S. madagascariensis and Z. mucronata and bark or fruit in the case of *K africana* to treat ringworm. The recorded plant species were prepared in a variety of ways (Additional file 1: Table S1). The plant materials were used either fresh or dry in decoctions, macerations, pastes or powders. Administration of the different plant parts were mostly applied topically as a paste, powder, sap or latex on the affected skin area, followed by decoctions that were taken orally. Children's dosages were usually less than those of adults. Baths were a popular way of treating rashes or itchy skin problems and steaming was used for acne. The most common treatments in other similar surveys are the use of decoctions as a wash, followed by application of pastes on affected areas [11,13,47]. In a recent review [14] on South African plants used for dermatological purposes, many of the applications (taken from the readily available ethnobotanical literature) were unspecified. Furthermore, the use of enemas has not been previously documented. In this survey, enemas are regularly used for the treatment of sores (Additional file 1: Table S1). The explanation given by the interviewees is that they believe the cause of the sores comes from inside the body and by inserting enemas; they are killing the root of the problem. Enemas are mostly taken simultaneously with decoctions for the same reason, to clean the body from the inside.

Figure 3 Percentage of different plant parts used to treat skin disorders by the rural people in Maputaland.

#### Skin disorders treated by medicinal plants

The interviewees mentioned 11 different skin diseases which are treated with different plant-based medication (Figure 2). Sores (30 interviewees) are by far the most recorded skin problem treated; followed by ringworm infections (12 interviewees), boils (11 interviewees), burns (10 interviewees), wounds (nine interviewees) and rashes (nine interviewees). The skin diseases reported in the present study correspond with a similar study done by Njoroge and Bussmann [48] in Kenya, where sores are also the most frequently treated skin disease. The causes of these sores can be numerous. People with AIDS are easy susceptible to various skin disorders, bacterial infections (pyoderma) or tropical ulcers. These causes are common in developing countries, where living conditions are poor. Firstly, the HIV infection rate in the study area was estimated to be 15.21% of the population in 2007 [25]. This is 4.4% higher than the average South African HIV infection rate [25]. A recent study by De Wet et al. [29] in this area, also documented a high medicinal plant usage to treat various STIs, which

probably can relate to the high treatment of sores in the present study. Secondly, high humidity, heat and lack of sanitation in this area are associated with an increased risk of fungal and bacterial skin infections. These conditions often exacerbate microbial infections of the skin, especially those caused by Group A *Streptococci* or *Staphylococcus aureus* infections [7]. Thirdly, is the frequency of particular infections associated with climate and socio-economic factors.

Tropical ulcers are mainly seen in Africa, India, and the western Pacific. These ulcers are usually caused by a combination of bacteria and/or unidentified spirochetes and are associated with poor living conditions and exposure to stagnant water and mud [7]. Ringworm can also be expected, because of climatic conditions and overcrowding. It is mostly caused by Tinea capitis a common contagious fungal infection which can spread extensively in homes and schools. In many parts of Africa more than 30% of children in primary schools are affected [7,48]. A recent survey done in the north eastern state of India revealed that 46 plant species are used exclusively to treat various dermatophytes, including ringworm [9]. None of the plant species mentioned in this study for the treatment of ringworm correspond with the ones used in India, although the two surveys shared the genus Solanum. Two other common skin treatments are burns and wounds which are likely to happen in rural communities where wood, paraffin, gas and candles are mostly used as fuel for cooking (83.3%) [25]. A study done on burn cases treated at the Ngwelezana Hospital Burns Unit in northern KwaZulu-Natal, shows that children under the age of 12 made up 69.5% of all admissions [49]. Most of their burns were caused by hot water and food. Direct flame burns accounted for 19.6 % of the patients treated [49]. Most of the recorded wound treatments in the present study were for new wounds, inflicted during wood collecting and cultivation of the fields (home-gardens). The remedies were mostly used to stop the flow of blood, cleansing of the wounds and as dressings for burns and wounds. Various other studies globally have also reported plant remedies for the treatment of wounds [10,11,36,41,50]. Another skin disease mentioned in the present survey was shingles, which is rarely mentioned in other ethnobotanical surveys. Possibly, shingles caused by the Herpes zoster virus (characterized by a painful skin rash with blisters) is not known by rural communities and may be more often classified as rashes or sores. Shingles and other rashes are very common in immuno-compromised individuals with HIV/AIDS, which as previously mentioned, is very high in the study area.

#### The use of traditional medicine versus western medicine

Although 91.6% of the population in the study area have access to health facilities (two hospitals and 17 clinics) [25], the majority of the interviewees preferred the use of medicinal plants for the treatment of skin disorders. Various explanations were given (medicinal plants are effective, cheap, readily available and used for cultural reasons), some of which are similar to those previously mentioned in surveys done in this region [27-29]. Apart from these reasons, interviewees believed that some of the skin diseases such as acne, warts and shingles cannot be treated with western medicine. Some interviewees who suffered from acne and warts were apparently not healed by western practitioners, but after using traditional medicinal plants e.g. *C. inerme*, *D. cinerea*, *S. incanum* and *S. spinosa* (Additional file 1: Table S1), they were seemingly cured. Some western practitioners in this area recommended the use of traditional medicine as a first line of treatment and should this prove ineffective, proceed to clinics or hospitals. Twenty nine of the interviewees claimed to use both traditional and western medicine in combination. This tendency also occurs in other cultures (Chinese, Indian etc.) where traditional and western medicine occurs side by side in a

complementary way [51-53]. The former is being used to treat self-terminating or chronic conditions and the latter to treat more serious and acute conditions [54]. Ten of the interviewees do not use any traditional medicine, mostly because of religious beliefs. This was also reported in a previous survey in this region [28]. Another reason for not always using traditional medicine was the negative associations with taste.

#### **Conclusions**

The rural people of Maputaland, South Africa make use of at least 50 remedies deriving from 47 plant species for the treatment of skin and soft tissue disorders, clearly indicating the importance the local people have for medicinal plants. Senecio serratuloides was the most frequently used plant species by the rural dwellers to treat general sores and burns. The curative properties of S. serratuloides are well known in the Zulu materia medica, which explained its high usage. The contribution of new ethnobotanical knowledge is reflected by the fact that nine plant species were documented for the first time to treat skin diseases (A. burkei, B. discolor, O. engleri, P. capensis, subsp. capensis, P. afra. S. pseudocordifolia, S. rigescens, S. madagascariensis and D. delagoensis). Leaves were the preferable plant part used and were mostly applied topically as a paste, powder or sap on the affected skin area. This is encouraging for sustainable development purposes as the traditional use favours plant parts that can be regrown with ease. It is also noted that lay people are using their medicinal plants conservatively as it is a valuable free source in their primary health care system. None of the plant species are threatened or endangered with respect to their conservation status, except H. hemerocallidea which is reported to be declining in the wild [55]. Further studies are under way to validate the possible antimicrobial efficacies of these plants (independently or their use in various combinations) against skin relevant pathogens. New knowledge to this effect may offer superior efficacies of plant species other than H. hemerocallidea. This information can be communicated back to the lay people with recommendations of substitutive uses which will protect the declining *H. hemerocallidea* populations.

The preference of traditional medicine over allopathic medicine by most of the interviewees strengthens previous documentation on the importance that traditional medicine can have in the primary health care system in this rural community. The lay people who use traditional medicine may not understand the scientific rational behind their medicines, but there is no doubt that they perceive from personal experience, that some of these medicinal plants are highly effective.

# **Competing interests**

The authors declare that they have no competing interest.

# **Authors' contributions**

HDW and SVV conceptualized the study and wrote the manuscript, SN and HDW carried out the field work. All authors read and approved the final manuscript.

# Acknowledgements

Financial support was provided by the Research Committee of the University of Zululand and the National Research Foundation. Mr S Khumalo's help in acting as an interpreter is highly appreciated. The authors would like to express their sincere gratitude to all the interviewees for their hospitality and their willingness to share their traditional knowledge with us.

#### References

- 1. Abbasi AM, Khan MA, Ahmad M, Zafar M, Jahan S, Sultana S: Ethnopharmacological application of medicinal plants to cure skin diseases and in folk cosmetics among the tribal communities of North-West Frontier Province, Pakistan. *J Ethnopharmacol* 2010, **128:**322–335.
- 2. Njoronge GN, Bussmann RW: Ethnotherapeutic management of skin diseases among the Kikuyus of Central Kenya. *J Ethnopharmacol* 2007, **111:**303–307.
- 3. Tschachler E, Bergstresser PR, Stingl G: **HIV-related skin diseases.** *Lancet* 1996, **348:**659–663.
- 4. Quave CL, Pieroni A, Bennett BC: **Dermatological remedies in the traditional pharmacopoeia of Vulture-Alto Bradano, inland southern Italy.** *J Ethnobiol Ethnomed* 2008, **4:**5. doi:10.1186/1746-4269-4-5.
- 5. WHO: *Violence and injury prevention*. *World Health Organization*. 2012 [http://www.who.int/violence\_injury\_prevention/other\_injury/burns/en/].
- 6. Lim DV: *Microbiology*. 2nd edition. New York: McGraw-Hill International Publications; 1998.
- 7. Hay R, Bendec SE, Chen S, Estrada R, Haddix A, McLeod T: **Mahé: Skin Diseases**. In *Disease Control Priorities in Developing Countries*. 2<sup>nd</sup> edition. Edited by Jamison DT, Breman JG, Measham AR, Alleyne G, Claeson M, Evans DB, Jha P, Mills A. Washington (DC): Musgrove; 2006:707–721.
- 8. Bank W: World Development Indicators. Washington (DC): World Bank; 2002.
- 9. Sharma KK, Kotoky J, Kalita JC, Sarma GC: **Traditional use of medicinal plants for anti-ringworm therapy in some parts of Kamrup District of Assam, a North Eastern State of India.** *APJPM* 2012:S316–S319.
- 10. Agyare C, Asase A, Lichtenberg M, Niehues M, Deters A, Hensel A: An ethnopharmacological survey and in vitro confirmation of ethnopharmacological use of medicinal plants used for wound healing in Bosomtwi-Atwima-Kwanwoma area, Ghana. *J Ethnopharmacol* 2009, **125**:393–403.
- 11. Adetutu A, Witson AM, Corcoran O: Ethnopharmacological survey and *in vitro* evaluation of wound-healing plants used in South-western Nigeria. *J Ethnopharmacol* 2011, **137:**50–56.

- 12. Gul F, Shinwari ZK, Afzal I: Screening of indigenous knowledge of herbal remedies for skin diseases among local communities of North West Punjab, Pakistan. *Pakistan J Bot* 2012, **5**:1609–1616.
- 13. Saikia AP, Ryakala VK, Sharma P, Goswami P, Bora U: **Ethnobotany of medicinal plants used by Assamese people for various skin ailments and cosmetics.** *J Ethnopharmacol* 2006, **106:**149–157.
- 14. Mabona U, Van Vuuren SF: **Southern African medicinal plants used to treat skin diseases.** *South Afr J Botany* 2013, **87:**175–193.
- 15. Van Wyk B-E, De Wet H, Van Heerden FR: **An ethnobotanical survey of medicinal plants in south-eastern Karoo, South Africa.** *South Afr J Botany* 2008, **74:**696–704.
- 16. Thring TSA, Weitz FM: Medicinal plant use in the Bredasdorp/Elim region of the Southern Overberg in the Western Cape Province of South Africa. *J Ethnopharmacol* 2006, **103**:261–275.
- 17. Grierson DS, Afolayan AJ: **Antibacterial activity of some indigenous plants used for the treatment of wounds in the Eastern Cape, South Africa.** *J Ethnopharmacol* 1999, **66:**103–106.
- 18. Hutchings A, Scott AH, Lewis G, Cunningham A: *Zulu Medicinal Plants. An Inventory*. Pietermaritzburg: University of Natal Press; 1996.
- 19. Mabogo DEN: *The Ethnobotany of Vhavenda*. MSc thesis: University of Pretoria, Botany Department, South Africa; 1990.
- 20. Bhat RB, Jacobs TV: **Traditional herbal medicine in Transkei.** *J Ethnopharmacol* 1995, **48:**7–12.
- 21. Van Wyk B-E, Van Oudtshoorn B, Gericke N: *Medicinal Plants of South Africa*.  $2^{nd}$  *edition*. Pretoria: Briza Publications; 2009.
- 22. De Beer JJJ, Van Wyk B-E: **An ethnobotanical survey of the Agter-Hantam, Northern Cape Province, South Africa.** *South Afr J Botany* 2011, **77:**741–754.
- 23. Philander LA: **An ethnobotany of Western Cape Rasta bush medicine.** *J Ethnopharmacol* 2011, **138:**578–593.
- 24. Semenya S, Potgieter M, Tshisikhawe M, Shava S, Maroyi A: **Medicinal utilization of exotic plants by Bapedi traditional healers to treat human ailments in Limpopo province, South Africa.** *J Ethnopharmacol* 2012, **144:**646–655.
- 25. Statistics South Africa: *Community Survey 2007: Municipal data on household services.*; 2007 [http://www.statssa.gov.za/community\_new/content.asp].
- 26. Mucina I, Rutherford MC, Powrie IW: Vegetation Map of South Africa, Lesotho and Swaziland, 1:1,000,000 scale sheet maps. South African National Biodiversity Institute: Pretoria; 2005. ISBU 1-919976-22-1.

- 27. De Wet H, Nkwanyana MN, Vuuren SF: **Medicinal plants used for the treatment of diarrhoea in northern Maputaland, KwaZulu-Natal Province, South Africa.** *J Ethnopharmacol* 2010, **130:**284–289.
- 28. York T, De Wet H, Van Vuuren SF: Plants used for treating respiratory tract infections in rural Maputaland, KwaZulu-Natal, South Africa. *J Ethnopharmacol* 2011, **135:**696–710.
- 29. De Wet H, Nzama VN, Van Vuuren SF: Medicinal plants used for the treatment of sexually transmitted infections by lay people in northern Maputaland, KwaZulu-Natal Province, South Africa. South Afr J Botany 2012, 178:12–20.
- 30. Giday M, Asfaw Z, Woldu Z: **Medicinal plants of the Meinit ethnic group of Ethiopia: An ethnobotanical study.** *J Ethnopharmacol* 2009, **124:**513–521.
- 31. Cunningham A: African Medicinal Plants: setting priorities at the interface between conservation and primary healthcare. Paris: People and Plants Working Paper 1, UNESCO; 1993:1–50.
- 32. Botha J, Witkowski EDTF, Shackleton CM: **Factors influencing prices of medicinal plants traded in the Lowveld, South Africa.** *Int J Sust Dev World* 2007, **14:**450–469.
- 33. Dahlberg AC, Trygger SB: Indigenous medicine and primary health care: The importance of lay knowledge and use of medicinal plants in rural South Africa. *Hum Ecol* 2009, **37:**79–94.
- 34. Bruschi P, Morgan M, Mancini M, Signorini A: **Traditional healers and lay people: A qualitative and quantitative approach to local knowledge on medicinal plants in Muda (Mozambique).** *J Ethnopharmacol* 2011, **138:**543–563.
- 35. Corrigan BM, Van Wyk B-E, Geldenhuys CJ, Jardine JM: **Ethnobotanical plant uses in the KwaNibela Peninsula, St Lucia, South Africa.** *South Afr. J. Botany* 2011, **77:**346–359.
- 36. Inngjerdingen K, Nergård CS, Diallo D, Mounkoro PP, Paulsen BS: An ethnopharmacological survey of plants used for wound healing in Dogonland, Mali, West Africa. *J Ethnopharmacol* 2004, **92:**233–244.
- 37. Martínez GJ, Barboza GE: **Natural pharmacopoeia used in traditional Toba medicine** for the treatment of parasitosis and skin disorders (Central Chaco, Argentina). *J Ethnopharmacol* 2010, **132:**86–100.
- 38. Dey A, Gupta B, De JN: **Traditional phytotherapy against skin diseases and in wound healing of the tribes of Purulia district, West Bengal, India.** *J Med Plants Res* 2012, **2012**(33):4825–4831.
- 39. Watt JM, Breyer-Brandwijk MG: *The Medicinal and Poisonous Plants of Southern Africa*  $2^{nd}$  *edition.* London: Livingstone; 1962.
- 40. Pooley E: *The complete Field Guide to Trees of Natal Zululand and Transkei*. Durban: Natal Flora Publications Trust; 2003.

- 41. Bhat P, Hegde G, Hegde GR: Ethnomedicinal practices in different communities of Uttara Kannada district of Karnataka for treatment of wounds. *J Ethnopharmacol* 2012, **143:**501–514.
- 42. Van Wyk B-E, Gericke N: *People's Plants*. Pretoria: Briza Publications; 2000.
- 43. Bruneton J: *Pharmacognosy, Phytochemiostry*. Intercept, Hampshire: Medicinal Plants; 1995.
- 44. Eldeen IMS, Elgorashi EE, Mulholland DA, Van Staden J: **Anolignan B: A bioactive compound from the roots of** *Terminalia sericea*. *J Ethnopharmacol* 2006, **103:**135–138.
- 45. Drewes SE, Elliot E, Khan F, Dhlamini JT, Gcumisa MS: *Hypoxis hemerocallidea* **Not merely a cure for benign prostate hyperplasia.** *J Ethnopharmacol* 2008, **119:**593–598.
- 46. Tshikalange TE, Meyer JJM, Lall N, Munoz E, Sancho R, Van de Venter M, Oosthuizen V: *In vitro* anti-HIV-1 properties of ethnobotanically selected South African plants used in the treatment of sexually transmitted diseases. *J Ethnopharmacol* 2008, 2008(119):478–481.
- 47. Martinez GJ, Barboza GE: Natural pharmacopeia used in traditional Toba medicine for the treatment of parasitosis and skin disorders (Central Chaco, Argentina). *J Ethnorpharmacol* 2010, **132:**86–100.
- 48. Njoroge GN, Bussmann RW: Ethnotherapeutic management of skin diseases among the Kikuyus of Central Kenya. *J Ethnopharmacol* 2007, **111:**303–307.
- 49. Scheven D, Barker P, Govindasamy J: **Burns in rural KwaZulu-Natal: Epidemiology and the need for community health education.** *Burns* 2012, :1224–1230.
- 50. Mølgaard P, Holler JG, Asar B, Liberna I, Rosenbæk LB, Jebjerg CP, Jørgensen L, Lauritzen J, Guzman A, Adsersen A, Simonsen HT: **Antimicrobial evaluation of Huilliche plant medicine used to treat wounds.** *J Ethnopharmacol* 2011, **138:**219–227.
- 51. Hon EKL, Lee K, Tse HM, Lam LN, Tam KC, Chu KM, Lee V, Lau C, Leung TF: A survey of attitudes to traditional Chinese medicine in Hong Kong pharmacy students. *Complement Ther Med* 2004, **12:**51–56.
- 52. Jäger AK: Is traditional medicine better off 25 years later? *J Ethnopharmacol* 2005, **100:**3–4.
- 53. Kou M-J, Chen J-X: Integrated traditional and western medicine for treatment of depression based on syndrome differentiation: a meta-analysis of randomized controlled trials based on the Hamilton depression scale. *JTCM* 2012, **32:**1–5.
- 54. Van Wyk B-E, Wink M: *Medicinal Plants of South Africa*. Pretoria: Briza Publications; 2004.

- 55. Raimondo D, Von Staden L, Foden W, Victor JE, Helme NA, Tuner RC, Kamundi DA: *Manyana: Red List of South African plants. Strelitzia 25.* Pretoria: South African National Biodiversity Institute; 2009.
- 56. Abbiw DK: *Useful plants of Ghana. West African uses of wild and cultivated plants.* London: Intermediate Technology Publications and Royal Botanic Gardens Kew; 1990.
- 57. Hedberg I, Hedberg O: **Inventory of plants used in traditional medicine in Tanzania. I. plants of the families Acanthaceae-Cucurbitaceae.** *J Ethnopharmacol* 1982, **6:**29–60.
- 58. Kisangau DP, Herbert VM, Lyaruu HVM, Hosea KM, Joseph CC: Use of traditional medicines in the management of HIV/AIDS opportunistic infections in Tanzania: a case in the Bukoba rural district. *J Ethnobiol Ethnomed* 2007, **29:**1746–4269.
- 59. Odugbemi TO: Medicinal plants useful for malaria therapy in Okeigbo Ondo state, Southwest Nigeria. *Afr J Tradit Complement Altern Med* 2001, **2:**191–198.
- 60. Andrade-Cetto A: Ethnobotanical study of the medicinal plants from Tlanchinol, Hidalgo, México. *J Ethnopharmacol* 2009, **122:**163–171.
- 61. Namukobe J, Kaseneneb JM, Kiremire BT, Byamukama R, Kamatenesi-Mugisha M, Krief S, Dumontet V, Kabasa JD: **Traditional plants used for medicinal purposes by local communities around the Northern sector of Kibale National Park, Uganda.** *J Ethnopharmacol* 2011, **136:**236–245.
- 62. Amril E, Kisangau DP: **Ethnomedicinal study of plants used in villages around Kimboza forest reserve in Morogoro, Tanzania.** *J Ethnobiol Ethnomed* 2012, **8:**1–9.
- 63. Chhabra SC, Mahunnah RLA, Mshiu EN: **Plants used in traditional medicine in eastern Tanzania. II. Angiosperms (Capparidaceae to Ebenaceae).** *J Ethnopharmacol* 1989, **25:**339–35.
- 64. Boer HJ, Kool A, Broberg A, Mziray WR, Hedberg I, Levenfors JJ: **Anti-fungal and anti-bacterial activity of some herbal remedies from Tanzania.** *J Ethnopharmacol* 2005, **96:**461–469.
- 65. Nadembega P, Boussim IJ, Nikiema JB, Poli F, Antognoni F: **Medicinal plants in Baskoure, Koutteenga Province, Burkina Faso: An ethnobotanical study.** *J Ethnopharmacol* 2011, **133:**378–395.
- 66. Pujol J: *Nature-Africa-The herbalist Handbook*. Durban: Jean Pujol Natural Healers' Foundation; 1990.
- 67. Maphosa V, Masika PJ, Moyo B: **Investigation of the anti-inflammatory and antinociceptive activities of** *Elephantorrhiza elephantina* (Burch.) Skeels root extract in male rats. *AJB* 2009, **24**:7068–7072.
- 68. Oliver-Bever B: **Medicinal plants in tropical west Africa II. Plants acting on the nervous system.** *J Ethnopharmacol* 1983, **7:**1–93.

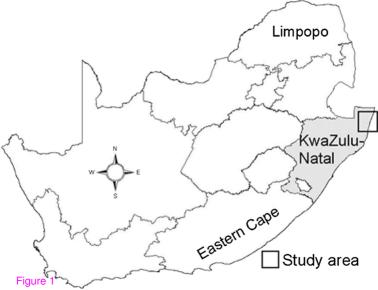
- 69. Chinsembu KC, Hedimbi M: An ethnobotanical survey of plants used to manage HIV/AIDS opportunistic infections in Katima Mulilo, Caprivi region, Namibia. *J Ethnobiol Ethnomed* 2010, **25:**1–9.
- 70. Hamill FA, Apio S, Mubiru NK, Bukenya-Ziraba R, Mosango M, Maganyi WO, Soejarto DD: **Traditional herbal drugs of Southern Uganda, II: literature analysis and antimicrobial assays.** *J Ethnopharmacol* 2003, **84:**57–78.
- 71. Mosango M: *Hibiscus surattensis L. In PROTA 2: Vegetables/Légumes. [CD-Rom].* Wageningen: PROTA; 2004:696.
- 72. Morton JF: **Mucilaginous plants and their uses in medicine.** *J Ethnopharmacol* 1990, **29:**245–266.
- 73. Rahmatullah M, Hossan S, Hanif A, Roy P, Jahan R, Khan M, Chowdhury MH, Rahman T: **Ethnomedicinal applications of plants by the traditional healers of the Marma Tribe of Naikhongchhari, Bandarban District, Bangladesh.** *Adv Nat Appl Sci* 2009, **3**(Adv.in Nat. Appl. Sci):392–401.
- 74. Pattewar SV: *Kalanchoe pinnata*: Phytochemical and pharmacological profile. *IJPP* 2012, **1:**1–8.
- 75. Taylor JLS, Esameldin E, Elgorashi EE, Maes A, Van Gorp U, De Kimpe N, Van Staden J, Verschaeve L: **Investigating the safety of plants used in South African Traditional Medicine: Testing for genotoxicity in the micronucleus and alkaline comet assays.** *EMM* 2003, **42:**144–154.
- 76. Owolabi OJ, Omogbai EKI, Obasuyi O: **Antifungal and antibacterial activities of the ethanolic and aqueous extract of** *Kigelia africana* (**Bignoniaceae**) **stem bark.** *AJB* 2007, **14:**1677–1680.
- 77. Kumar B, Vijayakumar M, Govindarajan R, Pushpangadan P: **Ethnopharmacological approaches to wound healing-Exploring medicinal plants of India.** *J Ethnopharmacol* 2007, **114:**103–113.
- 78. Hedberg I, Staugård F: *Traditional Medicinal Plants*. Gaborone: Ipeleng Publishers; 1989.
- 79. Williams VL, Falcão MP, Wojtasik EM: *Hydnora abyssinica*: Ethnobotanical evidence for its occurrence in southern Mozambique. *South Afr J of Botany* 2011, **77:**474–478.
- 80. Shackleton SE, Shackleton CM, Cunningham T, Lombard C, Sullivan CA, Netshiluvhi TR: Knowledge on *Sclerocarya birrea* subsp. *caffra* with emphasis on its importance as a non-timber forest product in South and southern Africa: A summary. Part 1: taxonomy, ecology and role in rural livelihoods. *South Afr Forest J* 2002, **194:**27–41.
- 81. Githens TS: *Drugs Plants of Africa. African Handbooks, Vol. 8.* Philadelphia: University of Pennsylvania Press; 1949.

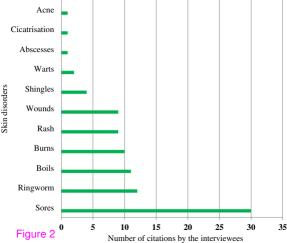
- 82. Augustino S, Hall JB, Makonda FBS, Ishengoma RC: **Medicinal Resources of the Miombo woodlands of Urumwa, Tanzania: Plants and its uses.** *J Med Plants Res* 2011, **27:**6352–6372.
- 83. Nanyingi MO, Mbaria JM, Lanyasunya AL, Wagate CG, Koros KB, Kaburia HF, Munenge RW, Ogara OW: **Ethnopharmacological survey of Samburu district, Kenya.** *J Ethnobiol Ethnomed* 2008, **14:**1746–4269.
- 84. Bryant AR: Zulu Medicine and Medicine-Men. Cape Town: Struik Publishers; 1996.
- 85. Mpiana PT, Mudogo V, Tshibangu DST, Kitwa EK, Kanangil AB, Lumbu JBS, Ngbolua KN, Atibu EK, Kakule MK: **Antisickling activity of anthocyanins from** *Bombax pentadrum*, *Ficus capensis* and *Ziziphus mucronata*: **Photodegradation effect.** *J Ethnopharmacol* 2008, **120**:413–418.

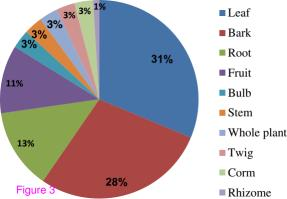
## Additional file

#### Additional\_file\_1 as DOC

**Additional file 1: Table S1** Medicinal plants used for the treatment of skin disorders in a rural community in northern Maputaland [11,18,19,21,35,36,39-42,56-85].







# Additional files provided with this submission:

Additional file 1: 3770482739815745\_add1.doc, 133K http://www.ethnobiomed.com/imedia/1679268831035606/supp1.doc

Table 1: Medicinal plants used for the treatment of skin disorders in a rural community in northern Maputaland

Botanical name (voucher no)	Family	Common name	Methods of preparation and administration	Other reported uses for skin disorders
Acacia burkei Benth. (S.Nciki 25)	Fabaceae (sensu lato)	Umkhaya	(a) Mix a handful of chopped bark with the same amount of bark of Ozoroa engleri, Sclerocarya birrea, Syzygium cordatum, Tabernaemontana elegans and two handfuls of fresh Lippia javanica leaves in 2 L of water and boil for 2 hrs. Strain when cool and half a glass (±125 mL) is taken by adults and a size eight syringe (±240 mL) as an enema for the treatment of sores. Children take quarter a glass (±62 mL) of the decoction and use a size two syringe (±60 mL) as an enema. The decoction is taken three times a day for two weeks after which the sores begin to heal.  (b) Macerate half a handful of fresh chopped bark with a handful of Kigelia africana bark in 1 L of water. Infants take 1 tbsp (tablespoon) three times a day for a week to treat ringworm which appears as red spots at the back of their necks.	None found
Albizia adianthifolia (Schumach.) W. Wight (S.Nciki 36)	Fabaceae (senso latu)	Igowane	<ul> <li>(a) Two handfuls of fresh pounded bark are mixed in 2 L of warm water. One cup of maceration is added in bathing water once a day for a week to treat scaly, itching and burning body rash.</li> <li>(b) Two handfuls of fresh pounded bark are mixed in 2 L of cold water in which the affected person is bath once a day for two weeks (approximate duration of rash).</li> <li>(c) The same amount of bark as in (b) is mixed with 10 L of warm water and 1 L of this mixture is used as an emetic once a day for 10 days to treat the rash.</li> </ul>	Scabies [39]; eczema [18]; skin diseases [21]

Albizia versicolor Welw. ex Oliv. (S.Nciki 5)	Fabaceae (senso latu)	Umphezi	A handful of fresh bark or 30 cm of fresh root is chopped and boiled in 1L of water for five minutes. The strained cooled down decoction is used as an enema (size eight syringe) once a day for two days for the treatment of sores.	Skin rashes [39]; wounds, sores [19]
Annona senegalensis Pers. (S.Nciki 8)	Annonaceae	Umphfwa	A handful of chopped fresh roots are boiled in 1 L of water for 20 min. Half a glass of the cooled strained decoction is taken with soft porridge once a day for the treatment of body sores.	Leprosy [56]; wounds, dermatosis [57]; abscesses and wounds [18; 58]; skin rashes [59]
Bidens pilosa L. (S.Nciki 19)	Asteraceae	Uqadolo	<ul> <li>(a) Mix a handful of the fresh leaves with a handful of Sida pseudocordifolia whole plant and apply as a paste onto the ringworm infection after an incision is made. Applied once a day for a week.</li> <li>(b) The sap of a handful of fresh leaves is used as an astringent to new wounds.</li> </ul>	Astringents to cuts, wounds [40, 60, 61, 62]; burns [63; 64]; fungal skin infection [18]; skin rashes [65]
Brachylaena discolor DC. (S.Nciki 6)	Asteraceae	Iphahla	Mix a handful of chopped fresh twigs with a handful each of Euphorbia tirucalli stem, leaves of Ozoroa engleri, Senecio serratuloides and one chopped corm of Hypoxis hemerocallidea in10 L of water and boil for 3 hrs. One tbsp of the decoction is taken by adults three times a day for a week for body sores. Children take 1 teaspoon (±5 mL tsp) of the decoction.	None found.

Canthium inerme (L.f) Kuntze (S.Nciki 3)	Rubiaceae	Umvuthwamini	One fresh twig is chopped with that of Dichrostachys cinerea and bring to boil in 5 L of water. Steam twice a day for a week to treat acne.	Sores [39]
Cladostemon kirkii (Oliv.) Pax & Gilg (Nzama 13)	Capparaceae	Isidumbu	<ul> <li>(a) Two handfuls of chopped fresh roots are macerated in 2 L of water. Adults take 3 tbsp three times a day to treat body sores. Children take 1 tsp.</li> <li>(b) Roots in combination with roots of Elephantorrhiza elephantina, Sarcophyte pirie and bark of Ficus sur, leaves of Senecio serratuloides and a chopped bulb of Drimia delagoensis are boiled in 1 L of water for 5 min. Half a glass of the strained decoction is taken by adults three times a day for the treatment of sores. Children take 1 tbsp of the decoction.</li> <li>(c) Chopped root in combination with 30 cm fresh or dry chopped root of Elephantorrhiza elephantina, Sarcophyte pirie as well as a chopped bulb of Drimia delagoensis and one handful of Ranunculus multifidus (whole plant) are boiled in 2 L of water. Half a glass of the strained decoction is taken by adults once a day for the treatment of shingles. Children take 1 tsp full of the medication.</li> </ul>	Boils [18]
Dalbergia obovata E. Mey. (S.Nciki 9)	Fabaceae (senso latu)	Isijwandlube	A handful of crushed leaves is made into a paste and applied to burns once a day for two days after which the burned area become dry and starts to heal.	Mouth sores in infants [39]
Dialium schlechteri Harms (S.Nciki 31)	Fabaceae (senso latu)	Umthiba	<ul> <li>(a) A handful of dry or fresh bark is pounded into a powder or paste which is applied directly onto the burn area. It is applied once and not removed until the burned area becomes dry.</li> <li>(b) A handful of fresh or dried bark is pounded into a powder. A tsp of powder is mixed with oil or petroleum jelly and applied to a new wound once a day for two weeks.</li> <li>(c) Half a handful of dry bark is pounded into a powder which is applied onto a cut boil to reduce inflammation.</li> </ul>	Burns [18]

Dichrostachys cinerea (L.) Wight & Arn. (S.Nciki 10)	Fabaceae (senso latu)	Ishashane	It is used in combination with Canthium inerme as described at C. inerme to treat acne.	Wounds [11, 21, 39]; scabies and sores [19]; abscesses [42]; variety of skin diseases [65]
Elephantorrhiza elephantina (Burch.) Skeels (S.Nciki 12)	Fabaceae (senso latu)	Umsehle	<ul> <li>(a) It is used in combination with C. kirkii, S. pirie, D. delagoensis and R. multifidus as described at C. kirkii to treat shingles.</li> <li>(b) It is use in combination with C. kirkii, F. sur, S. pirie, S. serratuloides, R. multifidus and D. delagoensis as described at C. kirkii to treat sores.</li> </ul>	Wounds [39]; acne [21, 66]; dermatitis [67]
Euphorbia tirucalli L. (T.York 37)	Euphorbiaceae	Umduze	It is used in combination with B. discolor,  H. hemerocallidea, O. engleri and S. serratuloides as described at B. discolor to treat body sores.	Warts [68]
Ficus sur Forssk. (S.Nciki 2)	Moraceae	Umkhiwane	It is used in combination with C. kirkii, E. elephantina, R. multifidus, S.pirie, S. serratuloides and D. delagoensis as described at C. kirkii to treat body sores.	Burns and leprosy [18]; skin rashes [42]; boils, wounds [36]
Garcinia livingstonei T. Anderson (S.Nciki 21)	Clusiaceae	Umphimbi	A handful of bark is pounded into a paste that is directly applied to burns once a day for a week, after which the burned area becomes dry and heals.	Skin rashes [69]
Hewittia malabarica L. (Suresh) (S.Nciki 14)	Convolvulaceae	Inhlanzandulo	A handful of crushed leaves are incorporated into a paste and applied onto cut boils and abscesses once a day for a week.	Wounds [70]

Hibiscus surattensis L. (S.Nciki 28)	Malvaceae	Icishamlilo	<ul><li>(a) A handful of root is pounded into a paste that is directly applied to burns once a day for a week.</li><li>(b) Fresh roots are boiled in 1 L of water for 30 min. Two tbsp. of the decoction is taken by adults for the treatment of sores. Children take one tsp three times a day for a month.</li></ul>	Cuts [71]; abscesses, boils, wounds [62]
Hypoxis hemerocallidea Fisch., C.A. Mey. & Avé-Lall. (Nzama 38)	Hypoxidaceae	llabatheka, Inkomfe	<ul> <li>(a) Two corms are chopped together with two corms of Ledebouria obovata and boiled in 2 L of water for 30 min. Two tbsp. of the decoction is taken by children three times a day for the treatment of ringworm.</li> <li>(b) One corm is chopped in combination with the fruits of Solanum rigescens and boiled in 5 L of water. One tbsp. of strained decoction is taken three times a day for less than a month by adults for the treatment of boils. Children take one tsp of the decoction.</li> <li>(c) The corm is used in combination with B. discolor,</li> <li>E. tirucalli, O. engleri and S. serratuloides as mentioned at B. discolor to treat body sores.</li> </ul>	Burns [18]
Bryophyllum pinnata (Lam.) Oken (S.Nciki 40) (= Kalanchoe pinnata Lam.)	Crassulaceae	Umvuthuza	A handful of leaves in combination with a handful of dried or fresh leaves of S. serratuloides are mixed with brake-fluid (hydraulic fluid) and Jik (bleach) and pasted over shingles twice a day for three days.	Abscesses and boils [13, 8]; abscesses, burns, wounds [72]; scabies [73]; new wounds [74]

Kigelia africana (Lam.) Benth. (S.Nciki 27)	Bignoniaceae	Umvongothi	<ul> <li>(a) Half a handful of bark or one dry fruit is incinerated and the ash is applied with oil onto ringworm infection after an incision is made.</li> <li>(b) Two handful of bark are chopped and boiled in 1L of water for 1 hr. Half a glass of the decoction is taken three times a day for a month for cicatrisation of new surgical incisions.</li> <li>(c) It is used in combination with A. burkei as previously described at A. burkei for the treatment of ringworm.</li> </ul>	Acne, boils, eczema, dermatitis, skin fungal infections, leprosy, skin cancer, ulcers, wounds [5; 54;75;76;77]
Ledebouria revoluta (L.f.) Jessop (S.Nciki 13)	Hyacinthaceae	Umhlahlane, Inhlwathiyesikhot ha	It is used in combination with H. hemerocallidea as described at H. hemerocallidea for the treatment of ringworm.	Skin irritations, sores, wounds [18]
Lippia javanica (Burm. F.) Spreng. (S.Nciki 26)	Verbenaceae	Umsuzwane	It is used in combination with A. burkei, O. engleri, S. cordatum, S. birrea and T. elegans as described at A. burkei for the treatment of sores.	Measles, urticarial and febrile rash [39] acne [78]
Momordica balsamina L. (S.Nciki 11)	Curcubitaceae	Umkaka	<ul> <li>(a) Take two handfuls of leaves and macerated it in 2 L of warm or cold water. The maceration is used to bath in for the treatment of body rash and half a cup can be used for rubbing in to the infected body part.</li> <li>(b) Half a handful of fresh leaves are made into a paste and applied onto ringworm infections on the scalp after an incision is made. This is done once a day for two days.</li> </ul>	Seeds are used for frost bite and burns [39]; fruits are used for wounds [78], scabies, skin allergies [18, 71]

Opuntia stricta (Haw.) Haw. (Nzama 41)	Cactaceae	Umdolofiya	Latex of the cut cladode is dropped onto the newly cut opened boil, once a day for two days in order to reduce inflammation.	
Ozoroa engleri R.Fern. & A.Fern (S.Nciki 37)	Anacardiaceae	Isifice	<ul> <li>(a) It is used in combination with A. burkei, L. javanica, S. cordatum, S. birrea and T. elegans as described at A. burkei for the treatment of sores.</li> <li>(b) It is used in combination with B. discolor, E. tirucalli, H. hemerocallidea, O. engleri and S. serratuloides as described at B. discolor to treat sores.</li> </ul>	None found.
Parinari capensis Harv. subsp. capensis (S.Nciki 7)	Chrysobalanacea e	Amabulwa	One fresh rhizome is chopped and boiled in 1 L of water for less than 30 min. Adults take half a glass of strained decoction in combination with soft porridge to treat body sores.	None found.
Portulacaria afra Jacq. (S.Nciki 4)	Portulacaceae	Ufenisi	Two handfuls of leaves are macerated in 2 L cold water. The prepared maceration is used to bath in for the treatment of rash and chronic sores.	None found.
Ranunculus multifidus Forssk. (S.Nciki 23)	Ranunculaceae	Ixhaphozi	(a) Five fresh entire plants are grounded and rolled into five balls and allowed to dry, after which it is mixed with 2 L of cold water. One tbsp. of the maceration is taken three times a day for the treatment of shingles. Half a cup is used as an enema by adults. Dosage for children is a size two syringe.	Open sores [18]; wounds [40]
			<ul><li>(b) It is used in combination with C. kirkii, E. elephantina, S. pirie and D. delagoensis as described at C. kirkii to treat shingles.</li><li>(c) It is used in combination with C. kirkii, E. elephantine, F. sur, S. pirie, S. serratuloides and D. delagoensis as described at C. kirkii to treat sores.</li></ul>	

Sarcophyte pirie Hutch. (Nzama 29) (= S. sanguinea Sparm)	Balanophoraceae	Umavumbuka	<ul> <li>(a) It is used in combination with C. kirkii, E. elephantine, F. sur, R. multifidus, S. serratuloides and D. delagoensis as described at C. kirkii to treat sores.</li> <li>(b) It is used in combination with C. kirkii, E. elephantine, F. sur, R. multifidus and D. delagoensis as described at C. kirkii to treat shingles.</li> </ul>	Acne and other skin eruptions [79]
Schotia brachypetala Sond. (S.Nciki 22)	Fabaceae (senso latu)	Umgxamu	A handful of fresh bark in combination with a handful of  S. birrea bark is macerated in warm water for less than 2 hrs. The strained maceration is used by adults as an enema (size eight syringe) three times a day for the treatment of sores. Children use a size two syringe.	Acne [35, 18]
Sclerocarya birrea (A. Rich.) Hotsch. (S.Nciki 17)	Anacardiaceae	Umganu	<ul> <li>(a) Dried pounded bark in combination with S. cordatum bark is applied to burns, twice a day for two weeks after which burned area becomes dry and starts to heal.</li> <li>(b) A pinch of pounded dry bark is applied onto a newly cut boil to reduce inflammation.</li> <li>(c) It is used in combination with A. burkei, L. javanica, O. engleri, S. cordatum and T. elegans as described at A. burkei to treat sores.</li> <li>(d) It is used in combination with S. brachypetala as described at S. brachypetala to treat sores.</li> </ul>	Skin eruptions [68]; insect bites, burns, abscesses, spider bites [80]

Senecio serratuloides DC. (S.Nciki 1)	Asteracee	Unsukumbili	(a) Ash of incinerated leaves is mixed with oil or petroleum jelly and applied Burns, as a paste on burns.	; 42];
			(b) Ash of incinerated leaves is applied to open sores, wounds, cuts and abrasions.	ores
			(c) A handful fresh or dried leaves is boiled in 1 L of water for 15 min. Half a glass of the decoction is taken by adults three times a day for the treatment of rashes. Children take 1 tbsp. The decoction can also be taken as an enema. Adults use a size eight syringe and children a size two.  Alternatively the concoction can be used to bathe in.	
			(d) Powdered dry leaves mixed with oil can be pasted on sores once a day for two days. The paste is also applied onto ringworm infections after an incision is made.	
			(e) Fresh leaves are mix with 5 L of warm water in combination with one chopped bulb of D. delagoensis. The prepared maceration is used for bathing twice a day for two weeks for the treatment of rashes.	
			(f) It is used in combination with C. kirkii, E. elephantina, F. sur, R. multifidus, S. pirie and D. delagoensis as described at C. kirkii to treat sores.	

Sida pseudocordifolia Hochr. (S.Nciki 20)	Malvaceae	Umphipho	It is used in combination with B. pilosa as described at B. pilosa to treat ringworm.	None found.
Solanum incanum L. (S.Nciki 38) (= S. panduriforme E. Mey.)	Solanaceae	Intuma	The content of a fresh fruit is rubbed onto a wart once a day for a week to reduce inflammation after which it will flake off.	Mouth sores [81]; itching blisters [39]; wounds [19]; burns [18]; skin ailments [40]
Solanum rigescens Jacq. (S.Nciki 39)	Solanaceae	Umthuma	<ul><li>(a) Six fruits are boiled in 4 L of water until they burst. Half a cup of the strained decoction is taken by adults three times a day for less than a month to treat boils. Children take 1 tbsp.</li><li>(b) It is used in combination with H. hemerocallidea as described at H. hemerocallidea to treat the outbreak of boils.</li></ul>	None found.
Strychnos madagascariensis Poir (S.Nciki 35)	Strychnaceae	Umkwakwa	<ul> <li>(a) A handful of leaves are mixed with the sap from the fruit of S. spinosa to form a paste which is applied to sores on the body twice a day for a week.</li> <li>(b) A handful of pounded bark is applied to open sores.</li> <li>(c) A handful of chopped bark is boiled in one cup of water for 10 min. Half a cup is used twice a day to wash ringworm infections after an incision is made.</li> <li>(d) A handful of dry bark is pounded and the powder is applied to burns once a day for two weeks.</li> </ul>	None found.
Strychnos spinosa Lam (S.Nciki 34)	Strychnaceae	Umhlala	<ul><li>(a) Unripe fruit is cut open and the contents are rubbed over the surface of warts once a day for less than a month.</li><li>(b) It is used in combination with S. madagascariensis as described at S. madagascariensis to treat sores.</li></ul>	Scabies [18]; wounds [36]

Syzygium cordatum Hochst. ex C. Krauss. (S.Nciki 18)	Myrtaceae	Umdoni	(a) A handful of dry or fresh chopped bark is boiled in 2 L of water. Half a glass of the decoction is taken by adults twice a day for the treatment of sores. Children take one tbsp.	Wounds [18]; mouth sores [35]; skin rashes [5]
			<ul><li>(b) It is used in combination with A. burkei, L. javancia, O. engleri, S. birrea and T. elegans as described at A. burkei to treat sores.</li><li>(c) It is used in combination with S. birrea as described at S. birrea to treat burns.</li></ul>	
Tabernaemontana elegans Stapf (S.Nciki 24)	Apocynaceae	Umkhahlu	<ul> <li>(a) Latex of leaves is applied directly to new wounds to arrest bleeding and promote healing, two or three times a day for three days.</li> <li>(b) Leaf or fruit latex is applied onto ringworm infections after an incision is made once a day for a week.</li> <li>(c) Bark is used in combination with A. burkei, L. javanica, O. engleri, S. birrea and S. cordatum as mentioned at A. burkei to treat sores.</li> </ul>	Wounds [35]
Terminalia sericea Busch ex. DC (S.Nciki 16)	Combretaceae	lkonono	A handful of leaves are crushed into a paste and applied directly onto burns once a day for less than a week. The same amount of leaves can be mixed with one cup of cold water and used to wash the burned area.	Wounds [18]; anal eczema and measles [82]
Drimia delagoensis (Baker) Jessop (S.Nciki 15) (= Urginea delagoensis Baker)	Hyacinthaceae	Isuzi, Umahlanganisa	<ul> <li>(a) The bulb is used in combination with C. kirkii, E. elephantina, F. sur, R. multifidus, S. pirie and S. serratuloides as described at C. kirkii for the treatment of sores.</li> <li>(b) The bulb is use in combination with C. kirkii, E. elephantina, R. multifidus and S. pirie as described at C. kirkii for the treatment of shingles</li> <li>(c) The bulb is use in combination with S. serratuloides as described at S. serratuloides to treat body rash.</li> </ul>	None found.

Waltheria indica L. (S.Nciki 29)	Malvaceae	Isinama	<ul><li>(a) Debarked roots are pounded into a paste and applied on burns once a day for two weeks.</li><li>(b) Fresh pounded roots are applied as an astringent to new wounds once a day for three days.</li></ul>	Wounds [8; 36, 39]; sores [68]; boils [36]
Withania somnifera (L.) Dun. (S.Nciki 15)	Solanaceae	Ubuvhimba	Dried root is incinerated and the ash is mixed with oil or Vaseline and applied to shingles, twice a day for two weeks. Alternatively grounded roots are boiled in 1 L of water and 1 tbsp. of the decoction is taken by adults three times a day for two weeks.	Ringworm [39]; abscesses, cuts, wounds [17, 66]; carbuncles [8]
Ximenia caffra Sond. (S.Nciki 30)	Olacaceae	Umthunduluka	One or two fresh twigs are chopped and boiled in 2 L of water, which are taken by adults twice a day for two weeks for the treatment of sores. Children take 1 tbsp.	Open wounds [18]; dermatitis [83]; abscesses [82]
Xysmalobium undulatum (L.) Aiton f. (Hlatshwayo 11)	Apocynaceae	Ishongwe	Dried pounded root is applied as an astringent to new wounds, until the wound becomes dry.	Acne, skin eruptions, wounds, sores [39]; wounds [21, 66]
Zanthoxylum capense (Thunb.) Harv. (S.Nciki 33)	Rutaceae	Umnungwane	A fresh grounded root is boiled in a cup of water and half a cup is used to wash new open wounds, twice a day for a week.	Boils and acne (18; 19]; sores [84]; shingles [35]

Ziziphus mucronata F Willd. (S.Nciki 32)	Rhamnaceae		<ul> <li>(a) Half a handful of crushed leaves are placed on to a newly cut boil in order to reduce inflammation. The same amount of dried leaves is grounded and the powder is placed on the boil for the same purpose once a day for two days.</li> <li>(b) A handful of pounded roots is placed on a newly cut boil and then wrapped with a bandage.</li> </ul>	Boils, sores [39]; abscesses [56]; wounds [85]
---	------------	--	---	--